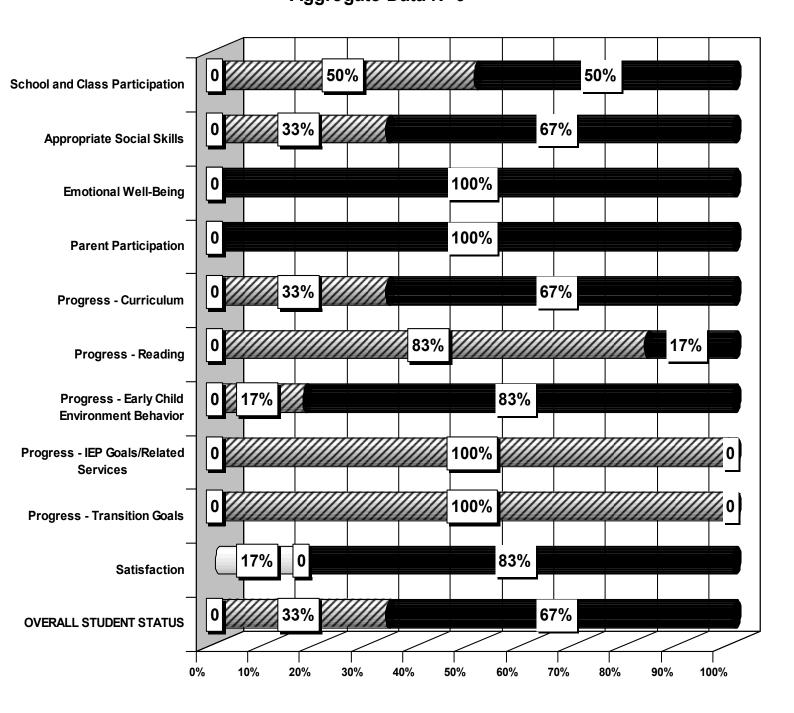


STUDENT SERVICES REVIEW **BUTLER COUNTY**

Monitoring Dates: January 22-25, 2018

For more information contact: Special Education Services at 334-242-8114 or speced@alsde.edu

Butler County Current Student Status Aggregate Data N=6

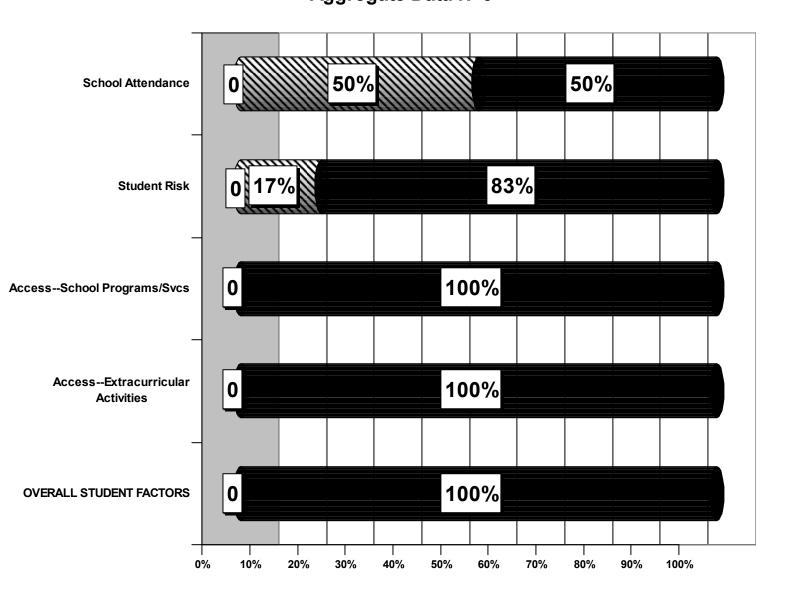




Note:

Progress--IEP Goals/Related Services applicable to 3 students Progress--Transition Goals applicable to 2 students

Butler County Student Factors Aggregate Data N=6

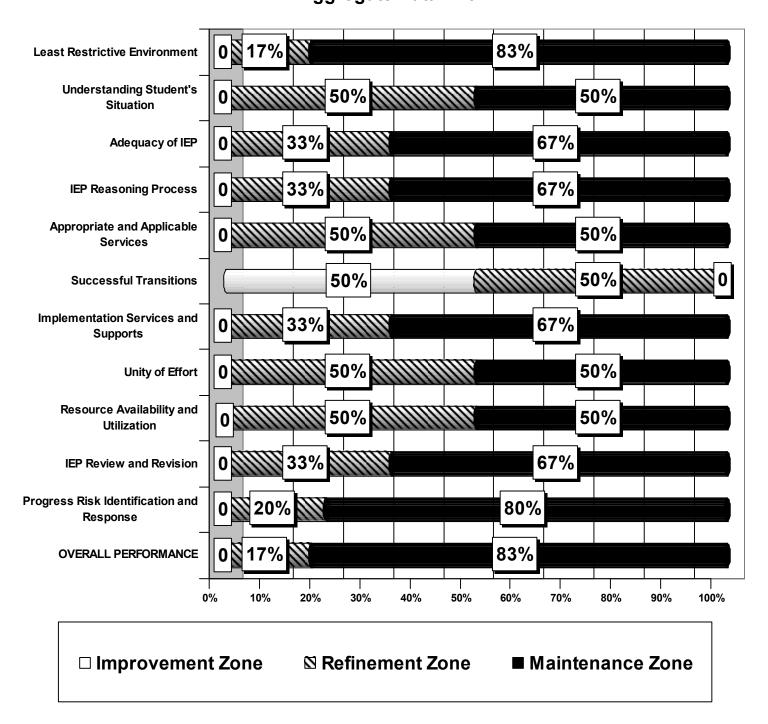




Note:

Access--Extracurricular Activities applicable to 2 students

Butler County Current System Performance Aggregate Data N=6



Note:

Successful Transitions applicable to 2 students
Progress--Risk Identification and Response applicable to 5 students

Case Review Outcome Categories

Butler County Status of the Student in Individual Cases

	Favorable Status	Unfavorable Status	
Acceptable System Performance	Outcome 1:	Outcome 2:	
	Good status for the student ongoing services	Poor status for the student ongoing services	
Acceptability of Service System Performance in	acceptable	minimally acceptable but limited in reach or efficiacy.	<u>83</u> %
Individual Cases	<u>83</u> % (<u>5</u> cases)	_% (_case)	
Unacceptable System	Outcome 3:	Outcome 4:	
Performance	Good status for the student ongoing services mixed or unacceptable.	Poor status for the student ongoing services unacceptable	<u>17</u> %
	<u>17</u> % (_case)	_% (_case)	

_%

Aggregate Data N=6

<u>100</u> %