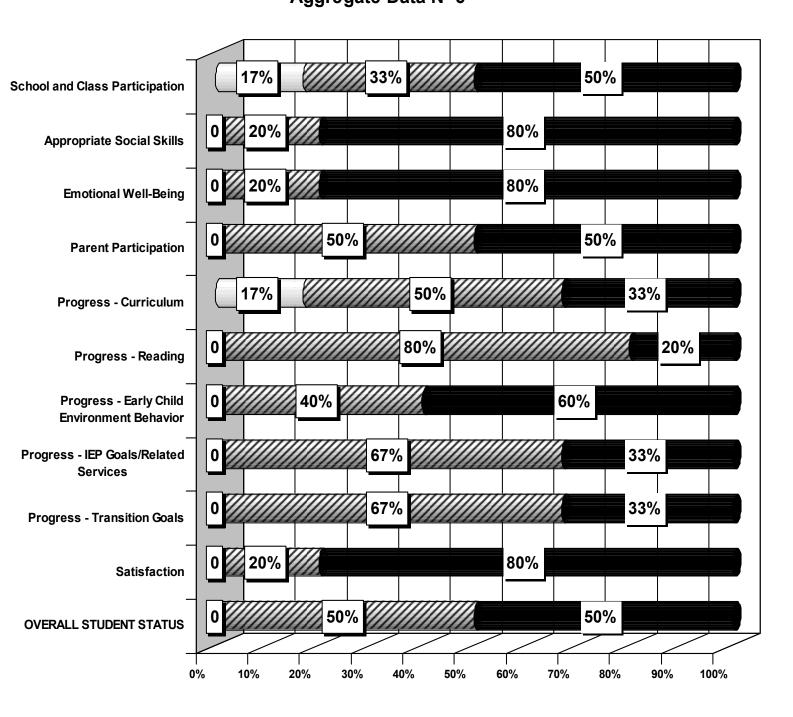


STUDENT SERVICES REVIEW **ELMORE COUNTY**

Monitoring Dates: December 4 – 7, 2017

For more information contact: Special Education Services at 334-242-8114 or speced@alsde.edu

Elmore County Current Student Status Aggregate Data N=6





Note:

Appropriate Social Skills applicable to 5 students

Emotional Well Being applicable to 5 students

Progress--Reading applicable to 5 students

Progress--School/Early Childhood Behavior applicable to 5 students

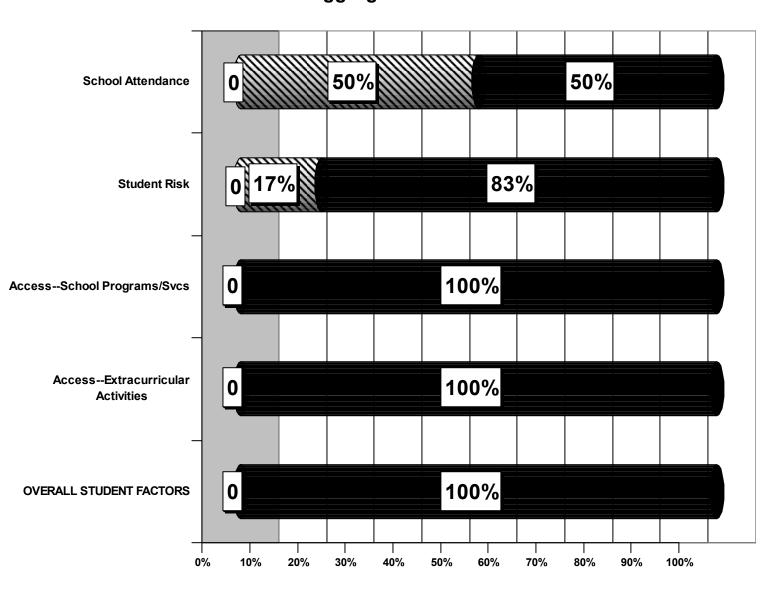
Progress--IEP Goals/Related Services applicable to 3 students

Progress--Transition Goals applicable to 3 students

Satisfaction applicable to 5 students

Elmore County

Student Factors Aggregate Data N=6



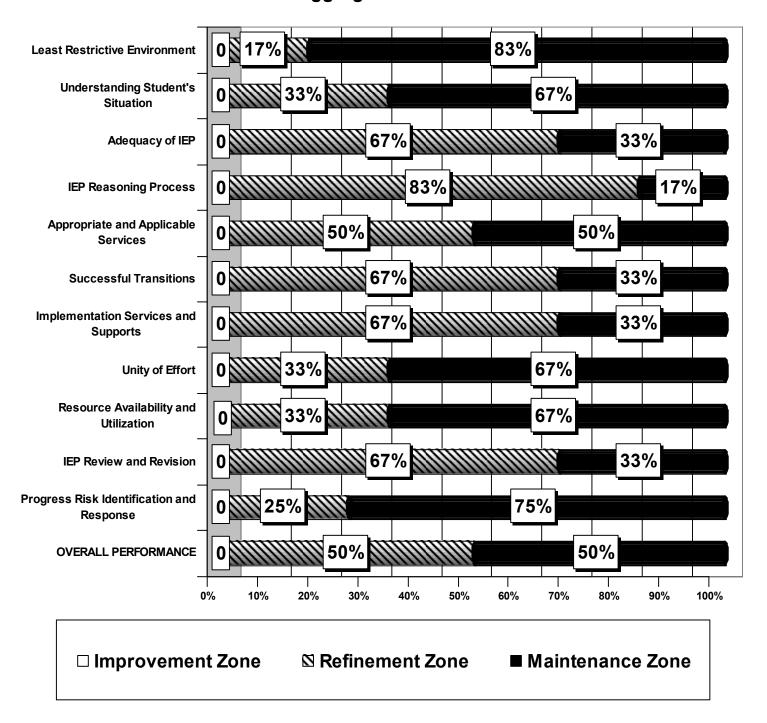


Note:

Access--Extracurricular Activities applicable to 4 students

Elmore County

Current System Performance Aggregate Data N=6



Note:

Successful Transitions applicable to 3 students
Progress--Risk Identification and Response applicable to 4 students

Case Review Outcome Categories

Elmore County Status of the Student in Individual Cases

	Favorable Status	Unfavorable Status	
Acceptable System Performance	Outcome 1:	Outcome 2:	
	Good status for the student ongoing services	Poor status for the student ongoing services	
Acceptability of Service System Performance in Individual Cases	acceptable 83% (<u>5</u> cases)	minimally acceptable but limited in reach or efficiacy. 17% (1 case)	<u>100</u> .%
Unacceptable System	Outcome 3:	Outcome 4:	
Performance	Good status for the student ongoing services mixed or unacceptable.	Poor status for the student ongoing services unacceptable	<u>.</u> %
	_% (_case)	_% (_case)	

<u>17</u>%

Aggregate Data N=6

<u>83</u>%