

# NON-PROGRAM FOODS SY 2020-2021

Alabama Department of Education

# HHFKA DIRECTS SFAS TO:

- Compare the average price charged for paid lunches to the difference between the higher Federal reimbursement provided for free lunches and the lower Federal Reimbursement for paid lunches.
- 2. If the average paid lunch price is less than the difference, an SFA must either gradually adjust average prices or provide non-Federal funding to cover the difference.

# **NON-FEDERAL FUNDING SOURCES**



Any contribution that is for the direct support of paid lunches can be used as revenue.

# ALLOWABLE NON-FEDERAL FUNDING SOURCES Contributions can include:

- 1. Non-Federal Per-lunch reimbursements for paid lunches provided by state or local governments
- 2. Funds provided by organizations: PTO/PTA or community groups to support paid lunches
- 3. Direct payments made from school districts funds to support the lunch service.
- 4. Any portion of state revenue matching funds that exceed the minimum requirement provided for paid lunches.



# UNALLOWABLE NON-FEDERAL FUNDING SOURCES

- 1. Federal sources of revenue
- 2. Revenue from foods sold in competition with lunches or with Breakfast -A la carte sales
- 3. In-kind contributions:
  Charging for items previously provided at no cost such as:
- Janitorial services
- Office supplies
  - 4. Any in-kind contributions converted to direct cash expenditures.



# UNALLOWABLE NON-FEDERAL FUNDING SOURCES

Any payments, including additional permeal reimbursements, provided specifically:

- For support of programs other than the School Lunch Program-Breakfast Program or other Child Nutrition Program
- To support free and reduced price meals

## TAB 2: UNROUNDED REQUIREMENT FINDER

## Complete if you do NOT know your SY 2017-18 Unrounded Price Requirement

#### **Annual Unrounded Requirement Finder**

Enter the SY 2010-11 Weighted Average Price below

\*\* The weighted average price for SY 2010-11 is the weighted average of all paid

**Unrounded Price Requirements** 

lunch prices charged in the SFA

SY 2010-11 Weighted Average Price Price 1: SY 2016-17 Requirement price to the nearest cent

Price 2: SY 2017-18 Requirement price to the nearest cent

If you do not know your SY2010-2011 Weighted Average Price
CLICK HERE

Note: The SY 2017-18 requirement is based on price increase requirements from SY 2011-12 through SY 2017-18.

#### Use the links below to go to the next step:

Click here to go to SY 2017-18 Price Calculator

Click here to go to SY 2018-19 Non-Federal Source Calculator

Click here to go to SY 2018-19 Split Calculator

Go to Instructions

# SY 2017-2018 REPORT

#### SY2017-2018 Weighted Average Pricing Report

This report assists in tracking the pricing requirements and amounts carried forward for SY 2017-2018. Information on this report is used to determine the SY 2017-2018 weighted average price requirements.

Please print and keep in records.

NOTE: If information is changed in the tool, the report contents will change.

Section 1: SY2017-2018 Weighted Average Paid Price Requirements

#### A. SY 2017-18 Weighted Average Price Requirement\*:



\*This price will be entered into the SY 2018-2019 tool to determine the SY2018-2019 weighted average price requirements

B. Optional Price ROUNDED DOWN to nearest 5 cents:

\$2.20

#### Section 2: Amounts Carried Forward to SY 2018-2019

Select the SY 2017-2018 method used to ensure sufficient funds are provided for PAID Lunches



#### Average Weighted Price Adjustments

A. Remaining increase carried forward to SY 2018-19:

B. Remaining credit carried forward to SY 2018-19:

## **TAB 8: OCTOBER 2010 PAID LUNCH PRICE**

#### The SY 2018-19 PLE Tool consists of 8 tabs:

Hyperlinks are also placed throughout the tool to navigate to the different tabs. Only the tabs for the method selected to meet the PLE requirement have to be completed.

Tab 1: Instructions

Tab 2: Annual Unrounded Requirement Finder

Tab 3: SY 2018-19 Price Calculator

Tab 4: SY 2018-19 Non-Federal Calculator

Tab 5: SY 2018-19 Split Calculator

Tab 6: SY 2018-19 REPORT

Tab 7: SY 17-18 Price Calculator
Tab 8: SY 10-11 Price Calculator

Tab 9: PLE Guidance

\* The tabs (SY 17-18 and SY 10-11 Price Calculators) are for use as needed

Cells shaded this color designate data entry cells. The SFA must enter the applicable data in these cells for the tool to calculate requirements

Only complete the tabs for the method used for meeting the requirement (raising prices, contributing non-Federal sources, or the split calculator).

#### SFAs need the following data to calculate the Weighted Average Price for SY 2018-19:

- 1.) SY 2017-18 Weighted Average Price
- 2.) SY 2010-11 Weighted Average Price, if the SY 2017-18 Weighted Average Price is unknown
- 3.) All student paid lunch prices for October 2017
- 4.) Number of paid lunches served associated with each student paid lunch price in October 2017

#### SFAs that opted to contribute non-Federal sources for SY 2018-19 need:

- 1.) SY 2010-11 Weighted Average Price, as needed
- 2.) SY 2017-18 Weighted Average Price (if different from SY 2010-11 Weighted Average Price)
- 3.) Total number of student paid lunches served in SY 2016-17
- 4.) The total dollar amount of non-Federal contributions through SY 2017-18

## TAB 8: OCTOBER 2010 PAID LUNCH PRICE

## SY 2010-2011 Weighted Average Price Calculator

Enter current prices and number of lunches sold at each price using October 2010 data.

	Monthly # of Paid Lunches	Pa	aid Lunch Price	Monthly Revenue	SY 2010 Weighted A Price	verage
1.	3,500	\$	1.75	\$ 6,125.00		
2.	2,700	\$	2.00	\$ 5,400.00		
3.				\$ -		
4.				\$ -		
5.				\$ -		
6.				\$ -		·
7.				\$ -		
8.				\$ -		
9.				\$ -		
10				\$ -		
TOTAL	6,200		-	\$ 11,525.00	\$	1.86

Enter this price in the Unrounded Requirement Finder tab

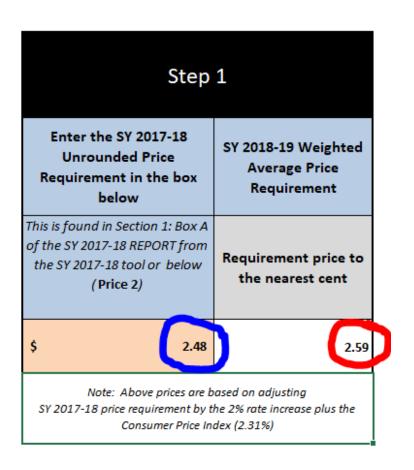
is the SY2010-2011 weighted average price

# TAB 2: UNROUNDED REQUIREMENT FINDER

Step 1					
Enter the SY 2017-18 Unrounded Price Requirement in the box below	SY 2018-19 Weighted Average Price Requirement				
This is found in Section 1: Box A of the SY 2017-18 REPORT from the SY 2017-18 tool or below (Price 2)	Requirement price to the nearest cent				
\$ 2.48	\$ 2.59				
Note: Above prices are used on adjusting SY 2017-18 price requirement by the 2% rate increase plus the Consumer Price Index (2.31%)					

Complete if you do NOT know your SY 2017-18 Unrounded Price Requirement				
Annual Unrounded Requirement Finder  Enter the SY 2010-11 Weighted Average Price below  ** The weighted average price for SY 2010-11 is the weighted average of all paid lunch prices charged in the SFA				
	11 Weighted age Price	Unrounded Price Requirements  Veighted Price 1: Price 2:		
\$ 1.86 \$ 2.37 \$ 2.48				2.48
If you do not meeting of SY2010-2011 Weighted Average Price  CLICK HERE				

# TAB 2: UNROUNDED REQUIREMENT FINDER



# TAB 3: SY 18-19 PRICE CALCULATOR

### SY 2018-19 Price Adjustment Calculator

Go to Instructions

Requirement

Requirement

Price to the nearest cent

Structure and the price of the nearest cent are contact of the nearest structure and the nearest structure are contact of the nearest structure

Note: Above pinces are based on adjuting SY 2017-18 price requirement by the 2% rate increase plus the Consumer Price Index (2.31%)

#### SY 2017-18 Weighted Average Price Calculator

Enter the paid prices and number of paid lunches sold at each price for October 2017.

	Octobel 2027						
	Monthly # of Paid Lunches	Paid Lunch Price		Mo	onthly Revenue	SY 2017-18 V Average	
1.	5,600	\$	2.25	\$	12,600.00		
2.	4,800	\$	2.75	\$	13,200.00		
3.				\$	-		
4.				\$	-		
5.				\$	-		
6.				\$	-		
7.				\$	-		
8.				\$	-		
9.				\$	-		
10.				\$	-		
TOTAL	10,400			\$	25,800.00	\$	2.48

Note: SY 2017-18 Weighted Average Price equal to or above the target price of \$2.92 are compliant for SY 2017-18. \$2.92 is the difference between the Free and Paid

# TAB 3: SY 17-18 PRICE CALCULATOR PRICE INCREASE FOR SY 17-18

#### SY 2016-17 Weighted Average Price Calculator

Enter the paid prices and number of paid lunches sold at each price for October 2016.

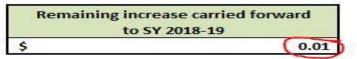
Monthly # of Paid Lunches		Paid Lunch Price		I IV		thly Revenue	SY 2016-17 Averag	Weighted ge Price
9,600	\$	2.25	\$	21,600.00				
5,600	\$	2.50	\$	14,000.00				
			\$	6 <b>4</b> 3				
			\$	87.5	]			
		9	\$	9: <b>2</b> 5				
			\$		]			
		j.	\$	1924				
			\$	-	]			
			\$	1020	]			
			\$	8. <del>4</del> .	P-5			
15,200			\$	35,600.00	\$	2.34		

Note: SY 2016-17 Weighted Average Price equal to or above \$2.86 are compliant for SY 2017-18. \$2.86 is the difference between the Free and Paid reimbursement rates for SY 2016-17.

\$

## Total Price Increase for SY 2017-18

Required price	increase for SY 2017-18
(wi	th 10 cent cap)
\$	2.44



Remaining credit carried forward to SY 2018-19

Go to SY2017-2018 Report

# TAB 3: SY 17-18 PRICE CALCULATOR PRICE INCREASE FOR SY 17-18

	SY 2017-18 Weighted Average Price Calculator						
	Enter the paid prices and number of paid lunches sold at each price for October 2017.						
	Monthly # of Paid Lunches	Paid Lunch Price	Monthly	y Revenue	SY 2017-18 We Average Pr	_	
1.	5,600	\$ 2.25	\$	12,600.00			
2.	4,800	\$ 2.75	\$	13,200.00		- 1	
3.			\$	_		- 1	
4.			\$	-		- 1	
5.			\$	_		- 1	
6.			\$	_		- 1	
7.			\$	-		- 1	
8.			\$	-		- 1	
9.			\$	-		- 1	
10.			\$	-			
TOTAL	10,400		\$	25,800.00	\$	2.48	

Note: SY 2017-18 Weighted Average Price equal to or above the target price of \$2.92 are compliant for SY 2017-18. \$2.92 is the difference between the Free and Paid reimbursement rates for SY 2017-18.



Remaining credit carried forward to SY 2019-20

Go to SY2018-19 Report

# TAB 3: SY 17-18 PRICE CALCULATOR PRICE ESTIMATOR

## Step 3 (Optional)

#### **Pricing Estimation Calculator**

Below is a tool allowing users to manipulate prices to achieve the required new weighted average price.

	Monthly # of Paid Lunches	Pa	id Lunch Price	Mon	thly Revenue	Weig	hted Average Price
1.	9,600	\$	2.50	\$	24,000.00	50	
2.	5,600	\$	2.50	\$	14,000.00		
3.				\$	-		
4.				\$	20		
5.				\$	6		
6.				\$	20		
7.				\$	8		
8.				\$	20:		
9.				\$			
10.				\$	27		
TOTAL	15,200			\$	38,000.00	\$	2.50

Note: This tool is created to allow the user to only enter the number of paid lunches and the related prices. If any other parts of the tool are modified, the user runs the risk of calculating an incorrect new average price. Users should not modify the tool's current functionality. November 2015

## **NO PRICE INCREASE FOR SY 17-18**

# Tab 2: Unrounded Requirement Finder

### Step 1 Enter the SY 2016-17 SY 2017-18 Weighted Unrounded Price Average Price Requirement in the box Requirement below This is can be found in Section 1: Box A of the SY 2016-2017 Requirement price to REPORT from the SY 2016-17 the nearest cent tool or you may find it below (Price 2) 2.49 2.38 Note: Above prices are based on adjusting SY 2016-2017 price requirement by the 2% rate increase plus the Consumer Price Index (2.64%)

## **Tab 3: Price Calculator**

## SY 2017-18 Price Adjustment Calculator

#### Go to Instructions

SY 2017-18 Weighted Average Price Requirement				
Requirement price to the nearest cent	Optional price requirement ROUNDED DOWN to nearest 5 cent			
\$ 2.49	\$ 2.45			

Note: Above prices are based on adjusting SY 2016-2017 price requirement by the 2% rate increase plus the Consumer Price Index (2.64%)

#### SY 2016-17 Weighted Average Price Calculator

Enter the paid prices and number of paid lunches sold at each price for October 2016.

	October 2016.						
	Monthly # of Paid Lunches	Paid Lunch Price	Monthly Revenue	SY 2016-17 Weighted Average Price			
1.	9,600	\$ 2.50	\$ 24,000.00				
2.	5,600	\$ 2.50	\$ 14,000.00				
3.			\$ -				
4.			\$ -				
5.			\$ -				
6.			\$ -				
7.			\$ -				
8.			\$ -				
9.			\$ -				
10.			\$ -				
TOTAL	15,200		\$ 38,000.00	\$ 2.50			

Note: SY 2016-17 Weighted Average Price equal to or above \$2.86 are compliant for SY 2017-18. \$2.86 is the difference between the Free and Paid reimbursement rates for SY 2016-17.

## TAB 3: SY 17-18 PRICE CALCULATOR

## **NO PRICE INCREASE FOR SY 17-18**

#### SY 2016-17 Weighted Average Price Calculator

Enter the paid prices and number of paid lunches sold at each price for October 2016.

Monthly # of Paid Lunches	Paid Lunch Price	Moi	nthly Revenue	SY 2016-17 Wei Average Pric	
9,600	\$ 2.50	\$	24,000.00		
5,600	\$ 2.50	\$	14,000.00		
		\$	-		
		\$	_		
		\$	-		
		\$	-		
		\$	-		
		\$	-		
		\$	-		
		\$	-		
15,200		\$	38,000.00	\$	2.50

Note: SY 2016-17 Weighted Average Price equal to or above \$2.86 are compliant for SY 2017-18. \$2.86 is the difference between the Free and Paid reimbursement rates for SY 2016-17.

\$

Total Price Increase for SY 2017-18

Required price increase for SY 2017-18 (with 10 cent cap) No price increase necessary

Remaining increase carried forward to SY 2018-19

Remaining credit carried forward to SY 2018-19

## **TAB 4: NON-FEDERAL CONTRIBUTION CALCULATOR**

### SY 2017-18 Non-Federal Contribution Calculator

Go to Instructions

SY 2017-18 Weighted Average Price Requirement					
Requirement price to the nearest cent	Optional price ROUNDED DOWN to nearest 5 cent				
\$ 2.49	\$ 2.45				
Note: Above prices are based on adjusting					
SY 2016-2017 price requirement by the 2% rate increase plus the Consumer					
Price Ind	Price Index (2.64%)				

Current Weighted Average Paid Price

Enter in the current weighted average paid lunch price
Note: If SFA did not change the weighted average paid lunch |
SY2011-2012, SY2012-2013, SY2013-14, SY 2014-15, SY 20152016-17 enter the SY2010-11 weighted average price. Otherwise
link below.

Click here to determine
2017 weighted average

Annual Non-Federal Source
Contribution Requirement
for SY 2017-18
\$ 1,172.00

for S	se Requirement Y 2017-18 10 cent cap)	Source	nnual Non-Federal Contribution 10 cent cap)
\$	0.10	\$	1,172.00

Remaining Annual Non-Federal Source Contribution carried forward to SY 2018-19

Remaining Credit carried forward to SY 2018-19

Non-Fed	eral Source Contribution Cal	culator for SY 2017-18	
** Annual Non-Federa	Enter the total paid lunch count ( Source funds for SY2017-2018 are estil entered below		
Enter annual # of Paid Lunches for	TOTAL Price Increase	TOTAL SY 2017-18 Annu	Go to SY 2017-2018 R

for SY 2017-18

SY2015-16\*\*

15,200 \$ 0.11 \$ 1,672.00

Note: Total price Increase for SY 2017-2018 is based on the difference between the weighted average price entered above and SY 2017-2018 rounded DOWN requirement.

Federal Source Contribution

## TAB 6: SY 2017-2018 WEIGHTED AVERAGE PRICING REPORT

#### SY2017-2018 Weighted Average Pricing Report

This report assists in tracking the pricing requirements and amounts carried forward for SY 2017-2018. Information on this report is used to determine the SY 2017-2018 weighted average price requirements.

Please print and keep in records.

NOTE: If information is changed in the tool, the report contents will change.

Section 1: SY2017-2018 Weighted Average Paid Price Requirements

A. SY 2017-18 Weighted Average Price Requirement*:  *This price will be entered into the SY 2018-2019 tool to determine the SY2018-2019 weighted average price requirements	\$2.49
B. Optional Price ROUNDED DOWN to nearest 5 cents:	\$2.45

#### Section 2: Amounts Carried Forward to SY 2018-2019

Select the SY 2017-2018 method used to ensure sufficient funds are provided for PAID Lunches



## TAR 4-NON-FEDERAL CONTRIBUTION CALCULATOR

## SY 2017-18 Non-Federal Contribution Calculator

Go to Instructions

SY 2017-	18 Weighted A	verage Prio	e Requirement
Requirement price to the nearest cent Optional price ROUNDED			
\$	2.49	\$	2.45
٨	ote: Above prices (	are based on a	adjusting
SY 2016-2017 pr	ce requirement by t	he 2% rate in	crease plus the Consumer
	Price Ind	ex (2.64%)	

#### Current Weighted Average Paid Price

Enter in the current weighted average paid lunch price.

Note: If SFA did not change the weighted average paid lunch price in
SY2011-2012, SY2012-2013, SY2013-14, SY 2014-15, SY 2015-16, or SY
2016-17 enter the SY2010-11 weighted average price. Otherwise, click the
link below.

2.34

Click here to determine SY2016-2017 weighted average price

Non-Federal Source Contribution Calculator for SY 2017-18				
Enter the total paid lunch count (for all prices).  ** Annual Non-Federal Source funds for SY2017-2018 are estimated based on the ACTUAL lunch count entered below				
Enter annual # of Paid Lunches for SY2015-16**	TOTAL Price Increase for SY 2017-18	TOTAL SY 2017-18 Annual Non- Federal Source Contribution		
15,200	\$ 0.11	\$ 1,672.00		
Note: Total price increase for SY 2017-2018 is based on the difference between the weighted average price entered above and SY 2017-2018 rounded DOWN requirement.				

Enter total amount of Non- Federal Source Funds Contributed for SY 2011-12 through SY 2016-17	Annual Non-Federal Source Contribution Requirement for SY 2017-18 \$ 1,672.00
Price Increase Requirement for SY 2017-18 (with 10 cent cap)	SY 2017-18 Annual Non-Federal Source Contribution (with 10 cent cap)
\$ 0.10	\$ 1,520.00

Remaining Annual Non-Federal Source Contribution carried forward to SY 2018-19

Remaining Credit carried forward to SY 2018-19

Go to SY 2017-2018 REPORT

## TAB 5 COLUMN PEDERAL CALCULATOR

## SY 2017-18 Split Price and Non-Federal Calculator

Go to Instructions

SY 2017-18 Weighted Average Price Requirement		
Requirement price to the nearest cent	Optional price requirement ROUNDED DOWN to nearest 5 cent	
\$ 2.49	\$ 2.45	

Note: Above prices are based on adjusting SY 2016-2017 price requirement by the 2% rate increase plus the Consumer Price Index (2.64%)

#### SY 2016-17 Weighted Average Price Calculator

Enter the paid prices and number of paid lunches sold at each price for October 2016

	October 2016.					
	Monthly # of Paid Lunches	Paid Lunch Price	Monthly Revenue	SY 2016-17 Weighted Average Price		
1.	9,600	\$ 2.25	\$ 21,600.00			
2.	5,600	\$ 2.50	\$ 14,000.00			
3.			\$ -			
4.			\$ -			
5.			\$ -			
6.			\$ -			
7.			\$ -			
8.			\$ -			
9.			\$ -			
10.			\$ -			
TOTAL	15,200		\$ 35,600.00	\$ 2.34		

Note: SY 2016-17 Weighted Average Price equal to or above \$2.86 are compliant for SY 2017-18. \$2.86 is the difference between the Free and Paid reimbursement rates for SY 2016-17.

## TAR 5. SPIIT PRICE & NON-FEDERAL CALCULATOR



Required price increase for SY 2017-18 (with 10 cent cap)
\$ 2.44

#### New Price Increase

Enter the new price increase for SY2017-2018 to assist in meeting the requirement. See optional Pricing Estimation Calulator below if needed.

\$ 2.40

## Non-Federal Source Contribution Calculator for SY 2017-18

Enter the total paid lunch count (for all prices).

\*\* Annual Non-Federal Source funds for SY2017-2018 are
estimated based on the ACTUAL lunch count entered below

Total remaining required Price Increase		Annual I Federal S Contribu	ource
4	0.05	4	750.00
	•		required Price Federal S

Note: Total price increase for SY 2017-2018 is based on the difference between the weighted average price entered above and SY 2017-2018 rounded DOWN requirement.

Enter to	tal		
amount of			
Federal So	ource		
Funds		Annu	al Non-
Contribute	d for	Federa	al Source
SY 2011-	12	Contr	ribution
through SY	2016-	Requi	irement
17		for SY 2017-18	
		\$	760.00
Price Incre	ease	SY 2	017-18
Requireme	nt for	Annual Non-	
SY 2017-18		Federal Source	
(with 10 cer	nt cap)	) Contribution	
		(with	10 cent
		С	ar)
\$	0.04	\$	608.00

Remaining
Annual NonFederal Source
Contribution
Requirement
carried forward
to SY 2018-19
\$ 152.00

Remaining Credit carried forward to SY 2018-19

· ··· · · · · · · · · · · · · · · · ·	
Average Weighted Price Adjustments	
A. Remaining increase carried forward to SY 2018-19:	
B. Remaining credit carried forward to SY 2018-19:	
Enter in the new average weighted price for SY 2017-18:	
Non-Federal Source Contributions	
C. Remaining Annual Non-Federal Source Contribution	
carried forward to SY 2018-19:	
D. Remaining Credit carried forward to SY 2018-19:	
Enter the amount of Non-Federal Source contributions for	
SY 2017-18:	
Enter Sources of Non-Federal Funds Contributed:	
Split Calculations	
Both average weighted price adjustments and Non-Federal source contribu	utions
E. Remaining Annual Non-Federal Source Contribution	
carried forward to SY 2018-19:	
F. Remaining Credit carried forward to SY 2018-19:	
Enter the amount of Non-Federal Source contributions for	

Enter the new average weighted price for SY 2017-18:

SY 2017-18:

# PAID LUNCH EQUITY SY 2017-18 SFAs can request an exemption from the paid lunch equity requirement if the SFA:

Has been certified as meeting the meal pattern – 6 cent certification.

Can demonstrate that the required increase to paid lunch prices or revenue contributions would cause the SFA to exceed the 3-month operating balance limit.

# PLE EXEMPTION REQUEST QUESTIONNAIRE: CONSIDERATION

<u>FACTORS FOR</u>

Meal Standards

Competitive Foods/Smart Snacks

Administrative Reviews

Meal Service and Participation

Resource Management

**Professional Support** 

Marketing

Cafeteria & Kitchen Equipment

Free & Reduced Price Eligibility Determinations

#### Alabama Department of Education School Programs-Child Nutrition Paid Lunch Equity SY 2017-2018 EXEMPTION REQUEST QUESTIONNAIRE

LEA Name:	
Sponsor ID No:	Date:
Name of Person Filling out Form:	Signature:

Net Cash Resources Operating Balance is \_\_\_\_\_\_months as of 9/30/2016:
If operating balance is below 3 months, please provide current February 2017 Trial Balance Report that will support the 3 months or greater operating balance.

Question	Yes	No
1. Is the SFA certified as meeting the updated meal pattern requirements?		
2. Is the SFA financially prepared to meet future meal pattern requirements (e.g. future sodium targets)?		
3. Is the SFA meeting all Smart Snacks in Schools standards for items sold from the school food service account?		
4. Has the SFA corrected all deficiencies, implemented all corrective actions and complied with any fiscal action identified in the most recent Administrative Review Report?		
5. Are there simple menu improvements that could be made that would encourage students to select healthier meals		
and make the program more appealing? For example, has the SFA considered expanding offerings of fresh fruit and vegetables, and/or expanded variety of fruit and vegetables? Does the SFA use salad bars?		
6. Is student acceptance/participation strong? Has the SFA made efforts to engage students in meal planning, taste-testing, etc.?		
7. Has the SFA established and implemented a wellness policy with the required elements?		
8. Does the SFA comply with all requirements and follow best practices with regard to preventing overt identification?		
9. Does the SFA utilize adequate signage, food placement, and other marketing techniques effectively to promote the selection of reimbursable meals?		
10. Has the SFA previously met all paid lunch equity requirements?		
11. If applicable, is the SFA currently meeting all non-program food revenue requirements?		
12. Does the SFA have all child nutrition staff vacancies filled?		
13. Does the SFA have necessary cafeteria and kitchen equipment for storing, preparing, and serving healthy meals and competitive foods?		
14. If the SFA has applied for federal grants to purchase equipment needed to serve healthier meals but has not		
received funding, did the SFA use its own funds to accomplish the proposed activities?		
15. Has the SFA done everything within its ability to improve the certification process to increase access to the		
program (e.g. maximize use of direct certification including homeless, runaway, migrant, and foster children, etc.)?		
For ALSDE use only:		
Is there outstanding fiscal action as a result of an administrative review?		
Do revenues exceed the three months operating balance on the CNP Annual Report or Financial Profile?		
Has SY 17-18 Paid Lunch Equity Tool been provided by SFA?		
State Representative Reviewer Signature:		
State Representative Approval Signature:		

## **DOCUMENTS REQUIRED FOR PLE EXEMPTION:**

- 1. Letter Requesting Waiver
- 2. Financial Statement or Trial Balance Report
- 3. PLE Tool
- 4. Exemption Request Questionnaire




# REPORTING PAID LUNCH PRICES

SFAs must report to the SA the most frequently charged paid meal price for:

- Elementary
- Middle
- High

State agencies submit SFA data to FNS



## **REVENUE FROM NON-PROGRAM FOOD**

## SFA's are required to ensure:

All revenue from the sale of non-program foods accrues to the non-profit school food service account

Revenue available to support the production of reimbursable school meals does not subsidize the sale of non-program foods.

## REVENUE FROM NON-PROGRAM FOOD

A <u>non-program food</u> is a food sold in a participating school other than a reimbursable meal and is purchased using funds from the school food service account.

# NON-PROGRAM FOOD EXAMPLES

A-la-carte items sold in competition with school meals

Adults meals

- Items purchased for catering and vended meals
- Items purchased for fund raisers, vending machines, school stores

# **NON-PROGRAM FOOD**

% of non-program food revenue to total revenue must be  $\ge \%$  non program food cost to total food cost

Non Program Food Revenue ≥ Non Program Food Cost

Total Program Revenue Total Food Cost

### **Comparison**

Revenue Ratio ≥ Food Cost Ratio

# **NON-PROGRAM FOOD REVENUE**

SFA's are required to determine if the percent of total revenue that is generated from their non-program food sales is equal to or greater than the percent of total food costs that are attributable to the SFA's purchase of non-program foods.

### For example:

If the costs of non-program food are 25% of the SFA's total food costs, then the amount of revenue generated from the sale of these non-program foods must be at least 25% of the total revenue in the school food service account.

<u>Please note</u>: This means that if an SFA is able to show that the percent of non-program food costs is less than the percent of non-program revenues, the SFA generated enough revenue to cover all reported costs associated with non-program foods.

## REVENUE FROM NON-PROGRAM FOOD

### Steps to implement this requirement:

- Determine total food costs for entire school year
- ❖Identify the percentage of total food costs that is attributable to non-program foods
- Establish a revenue target
- Price non-program food items to ensure revenue target will be met
- \*Track non-program food revenues separately from all other revenue items

## **SFA'S MUST COLLECT THE FOLLOWING DATA:**

For non-program food revenue, the dollar amount of non-program food sales.

For total revenue, the dollar amount of program and non-program food sales.

For non-program food cost data, include:

- -An itemization of all non-program foods to be offered during the reference period.
- The per item/serving cost of each non-program food, including food sold only as non-program food, food sold as program and non-program food.
  - -The number of servings/items sold.
- For total food cost data, include all non-program food cost data and program food cost data.

# **INFORMATION NEEDED:**

- Prior fiscal year's Trial Balance Report for year end printed from Mac Aleer (Nextgen).
- 2. Prior fiscal year Balance Sheet Report for year end printed from Mac Aleer (Nextgen).
- Total number of Breakfast served for the Fiscal year.
- 4. Total number of Lunches served for the Fiscal year.
- 5. Total number of Snacks served for the Fiscal year.
- 6. Total A La Carte sales for the Fiscal year.

All reports need to be pulled from the fiscal year.

For example: Oct 1, 2014 - Sept. 30, 2015

July 1, 2014 – June 30, 2015

Jan 1, 2015 – Dec 30, 2015

#### FISCAL YEAR - TRIAL BALANCE REPORTS

#### **Total Non-Program Revenues:**

- **▶** Daily Sales: A La Carte (Function Code-6730)
- **▶** Daily Sales: Other (Function Code-6740)
- ➤ Other Food Service Income (Function Code-6790)

#### REVENUE CODES

- •NSLP 5110
- **-**SNB 5135
- •REG B 5130
- \*Snack 5125

N DATE: MCAI BUDGETARY ACCOUNTING SYSTEM					
04/12/2017					Page 1 of 4
IUN TIME: 09:11: AM	JOURNAL SUMMARY TRIA	L BALANCE REPO	RT		GLTBAL
	FISCAL PERIOD/YEAR: 0/2017	THRU 6 /2017			
Fund: 5101 FOOD & NUTRITION DEF					
d-C-Func-Obj-CCtr-SFnd-Y-Proq-Spec	DESC				
2-4- <u>5110-</u> 000-0020-5101-0-8420-0000	SCHL LUNCH PROGRAM-SECTION 11	ASN	TYPE	<u>DEBIT</u>	CREDIT
2-4-51 <u>10-</u> 000-0030-5101-0-8420-0000	SCHL LUNCH PROGRAM-SECTION 11	400417	С	0.00	41,617.80
2-4-3110-000-0030-3101-0-0420-0000	SCILE LUNCH PROGRAM-SECTION 11	400418	С	0.00	128,584.96
2-4- <u>5135-</u> 000-0020-5101-0-8420-0000	SEVERE NEED BREAKFAST PROGRAM	400459	С	0.00	8,875.60
2-4- <u>5135-0</u> 00-0030-5101-0-8420-0000	SEVERE NEED BREAKFAST PROGRAM		•		
2-4-5161-000-0020-5101-0-8420-0000	USDA Donated & SAE Grant	400460	С	0.00	30,688.43
		400634	С	0.00	1,754.00
2-4-5161-000-0030-5101-0-8420-0000	USDA Donated & SAE Grant	400635	С	0.00	1,754.00
2-4-6710-000-0020-5101-0-8420-0000	DAILY SALES-LUNCH	400422	С	0.00	10.319.60
2-4-6710-000-0030-5101-0-8420-0000	DAILY SALES-LUNCH	400422	C	0.00	10,313.00
2-4-6720-000-0020-5101-0-8420-0000	DAILY SALES - BREAKFAST	400423	С	0.00	17,453.20
2-1-0120-000-0020-0101-0-0120-0000	BAILT GALLO - BILLAIN AGT	400424	С	0.00	317.90
2-4-6720-000-0030-5101-0-8420-0000	DAILY SALES - BREAKFAST	400425	С	0.00	1,220.20
2-4-6730-000-0020-5101-0-8420-0000	DAILY SALES - A LA CARTE				
2-46730,000-0030-5101-0-8420-0000	DAILY SALES - A LA CARTE	400426	С	0.00	9,231.10
$\bigcup$		400427	С	0.00	11,976.35

### FISCAL YEAR TRIAL BALANCE REPORTS

#### **Total Food Cost:**

- Child Nutrition-Purchased Food (Object Code 461)
- USDA Commodities (Object Code 461)
- ➤ Minus CNP Rebates (Function Code -8993)

RUN DATE: 04/12/2017	MCAI BUDGETARY ACCO	UNTING SYSTEM		Page 2 of	4	
RUN TIME: 09:11: AM	JOURNAL SUMMARY TRIAL BALANCE REPORT			GLTBAL		
	FISCAL PERIOD/YEAR: 0/2017 T	HRU 6 /2017				
SFund: 5101 FOOD & NUTRITION DEF						
Fd-C-Func-Obj-CCtr-SFnd-Y-Proq-Spec	DESC	502358	D	504.25	0.00	
12-5-4210-441-0030-5101-0-8420-0000	CHILD NUTRITION-JANITORIAL SUPPLIES	502357	D	4,669,78	0.00	
12-5-4 <u>210-</u> 461-0020-5101-0-8420-0000	CHILD NUTRITION-PURCHASED FOOD	501143	D	33,313.67	0.00	
12-5-4210 461-0030-5101-0-8420-0000	CHILD NUTRITION-PURCHASED FOOD	501159	D	72,652.31	0.00	
12-5- <u>4210 461</u> -0030-5101-0-8420-5199	CHILD NUTRITION, PURCHASED FOOD	507906	D		0.00	
12-5-4210-463-0020-5101-0-8420-0000	CHILD NUTRITION-FOOD SERV SUPPLIES			26,938.80		
12-5-4210-463-0030-5101-0-8420-0000	CHILD NUTRITION-FOOD SERV SUPPLIES	501144	D	193.43	0.00	
		501160	D	147.35	0.00	

## **REVENUE CODES:**

FFVP — 5192 CACFP — 5199 SFSP — 5170

# **FUNCTION CODES:**

FOOD SERVICE — 4210 SUMMER FEEDING — 9340 CACFP - 9341 FFVP - 0074

# REVENUE FROM NON-PROGRAM FOOD CALCULATION EXAMPLE

- SFA has the following characteristics
  - Total food costs: \$500,000
    - Non-program food costs: \$50,000
    - Reimbursable meal food costs: \$450,000
  - Total revenue: \$1,000,000

# REVENUE FROM NON-PROGRAM FOOD CALCULATION EXAMPLE

#### Revenue Requirement

- Percentage of total food costs that is non-program foods
  - **\$50,000/\$500,000 = 10%**
- Revenue Target
  - $-10\% \times $1,000,000 = $100,000$

If this SFA earns \$100,000 in revenue from non-program food sales, it is in compliance.

## PLATE COST CALCULATION WORKSHEET

Food Cost	\$500,000.00	Total Breakfast Served ●	138950	Total Meal Equivalents	
tal Non-Food Cost	\$0.00	Total Lunch Served •	195925	333333.33	
otal Expenditures	\$500,000.00	Total Number of Snacks	34325	Food cost per meal Eq	
% of meals Breakfast	27.79%	A La Carte Meal Equivalents	33333	\$1.50	
% of meals Lunch	58.78%			Non-Food Cost/Meal Eq	
		Non-Food Cost/B'fast(MEQ)	\$0.00	\$0.00	
A La Carte Sales •	\$100,000.00	Non-Food Cost/Lunch(MEQ)	\$0.00	Meals Per Labor Hour	
		Non-Food Cost/Snack(MEQ)	\$0.00	#DIV/0!	
Breakfast Plate Cost (Food) •	\$1.00	Non-Food Cost/A La Carte(MEQ)	\$0.00		
Lunch Plate Cost (Food) 🌘 🌘	\$1.50				
Food Cost per Snack •	\$0.50				
Food Cost per \$3 A La Carte Sales	\$1.50				
Total Non-Program Food Cost	\$50,000.00				
	4				
Adult/Vistor meal Revenue/Meal	\$2.00				
Adult/Vistor meal price	\$3.50				_
Total Breakfast Cost/meal	\$1.00		-		
Total Lunch Cost/meal	\$1.50				
Total Snack Cost/meal	\$0.50				
Total A La Carte Cost/\$3	\$1.50				
	,				

Nonprogram Revenue Calculator			
Enter the cost for reimbursable meal, cost of nonprogram food and total revenue			
Cost for Reimbursable Meal Food			
Cost of Nonprogram Food			
Total Food Costs	s	_	
	-		
Total Nonprogram Food Revenue			
Total Nonprogram Lood Nevende			
<u>Total Revenue</u>			
		+	
Minimum portion of revenue from nonprogram funds		0%	
Minimum Revenue Required from the Sale of Nonprogram Foods	\$	-	
Aller in the second			
Additional Revenue Needed to Comply	\$	-	



Nonprogram Revenue Calculator		
Enter the cost for reimbursable meal, cost of nonprogram food and total revenue		
Cost for Reimbursable Meal Food	\$ 450,000	
Cost of Nonprogram Food	\$ 50,000	
<u>Total Food Costs</u>	\$ 500,000	
<u>Total Nonprogram Food Revenue</u>	\$ 100,000	
<u>Total Revenue</u>	\$ 1,000,000	
Minimum portion of revenue from nonprogram funds	10%	
Minimum Revenue Required from the Sale of Nonprogram Foods	\$ 100,000	
Additional Revenue Needed to Comply	\$ -	

Nonprogram Revenue Calculator		
Enter the cost for reimbursable meal, cost of nonprogram food and total revenue		
Cost for Reimbursable Meal Food	\$ 450,000	
Cost of Nonprogram Food	\$ 50,000	
Total Food Costs	\$ 500,000	
Total Nonprogram Food Revenue	\$ 92,600	
<u>Total Revenue</u>	\$ 1,000,000	
Minimum portion of revenue from nonprogram funds	10%	
Minimum Revenue Required from the Sale of Nonprogram Foods	\$ 100,000	
Additional Revenue Needed to Comply	\$ 7,400	

#### USDA NONDISCRIMINATION STATEMENT

IN ACCORDANCE WITH FEDERAL CIVIL RIGHTS LAW AND U.S. DEPARTMENT OF AGRICULTURE (USDA) CIVIL RIGHTS REGULATIONS AND POLICIES, THE USDA, ITS AGENCIES, OFFICES, AND EMPLOYEES, AND INSTITUTIONS PARTICIPATING IN OR ADMINISTERING USDA PROGRAMS ARE PROHIBITED FROM DISCRIMINATING BASED ON RACE, COLOR, NATIONAL ORIGIN, SEX, DISABILITY, AGE, OR REPRISAL OR RETALIATION FOR PRIOR CIVIL RIGHTS ACTIVITY IN ANY PROGRAM OR ACTIVITY CONDUCTED OR FUNDED BY USDA.

PERSONS WITH DISABILITIES WHO REQUIRE ALTERNATIVE MEANS OF COMMUNICATION FOR PROGRAM INFORMATION (E.G. BRAILLE, LARGE PRINT, AUDIOTAPE, AMERICAN SIGN LANGUAGE, ETC.), SHOULD CONTACT THE AGENCY (STATE OR LOCAL) WHERE THEY APPLIED FOR BENEFITS. INDIVIDUALS WHO ARE DEAF, HARD OF HEARING OR HAVE SPEECH DISABILITIES MAY CONTACT USDA THROUGH THE FEDERAL RELAY SERVICE AT (800) 877-8339. ADDITIONALLY, PROGRAM INFORMATION MAY BE MADE AVAILABLE IN LANGUAGES OTHER THAN ENGLISH.

TO FILE A PROGRAM COMPLAINT OF DISCRIMINATION, COMPLETE THE <u>USDA PROGRAM DISCRIMINATION COMPLAINT FORM</u>, (AD-3027) FOUND ONLINE AT: <u>HTTP://WWW.ASCR.USDA.GOV/COMPLAINT FILING CUST.HTML</u>, AND AT ANY USDA OFFICE, OR WRITE A LETTER ADDRESSED TO USDA AND PROVIDE IN THE LETTER ALL OF THE INFORMATION REQUESTED IN THE FORM. TO REQUEST A COPY OF THE COMPLAINT FORM, CALL (866) 632-9992. SUBMIT YOUR COMPLETED FORM OR LETTER TO USDA BY:

- (1) MAIL: U.S. DEPARTMENT OF AGRICULTURE OFFICE OF THE ASSISTANT SECRETARY FOR CIVIL RIGHTS 1400 INDEPENDENCE AVENUE, SW WASHINGTON, D.C. 20250-9410;
- (2) FAX: (202) 690-7442; OR
- (3) EMAIL: PROGRAM.INTAKE@USDA.GOV.

THIS INSTITUTION IS AN EQUAL OPPORTUNITY PROVIDER.

