## Educator Preparation Institutional Report Card for Performance on Required Content Knowledge and Pedagogy Tests

and

Responses to the First-Year Teacher Survey created by the Alabama Association of Colleges for Teacher Education

for

Birmingham-Southern College

Administerd by the Alabama State Department of Education

September 2019

## **Report Card and Survey Information**

#### **Educator Preparation Institutional Report Card**

Performance on Required Content Knowledge and Pedagogy Tests

To earn an Alabama educator certificate, based on completion of a traditional approach, an applicant must complete an approved program with a prescribed grade point average (GPA) and meet assessment requirements. Prior to September 1, 2018, assessment requirements included a written test of pedagogical knowledge, Principles of Learning and Teaching (PLT), and a Praxis content test specific to the teaching field or subject for which certification is sought. Effective September 1, 2018, edTPA, a performance assessment, replaced the PLT. No exceptions are made with regard to these requirements.

Responses to the First-Year Teacher Survey created by the

Alabama Association of Colleges for Teacher Education

Alabama Association of Colleges for Teacher Education members developed a survey to be administered electronically to first-year teachers who, during the 2017-2018 school year, completed an Alabama State Board of Education-approved undergraduate (Class B) or alternative master's degree (Class A) program leading to their first or initial Professional Educator Certificate. A companion survey was administered electronically to the employers of those first-year teachers. Data provided in this report include a summary of survey categories and the percentage of first-year teachers who strongly agreed, agreed, disagreed, or strongly disagreed that their program prepared them to teach successfully. The data also provide the percentage of employers who rated their first-year teachers as teacher leader, effective teacher, emerging teacher, or ineffective teacher.

## Educator Preparation Institutional Report Card Performance on Required Content Knowledge and Pedagogy Birmingham-Southern College - Program Information

Programs Are Approved Programs Are Accredited	Yes No	
Number of Class B Certificates Earned 21		Number of Class A Certificates Earned
Nationally Recognized	Programs rams recognized	

## Educator Preparation Institutional Report Card

Performance on Required Content Knowledge and Pedagogy

## Birmingham-Southern College - Class B - Principles of Teaching and Learning

X - Either an inactive program or no program in the specifiec area

		Number of Test	Number Passed	Percent Passed	Number Passed	Percent Passed	Number Passed After Three+	Percent Passed After Three+
Subject	Subtest	Takers	After One Attempt	After One Attempt	After Two Attempts	After Two Attempts	Attempts	Attempts
Elementary Education	Elementary Education	9	9	100%	0	0%	0	0%
English Language Arts	English Language Arts	*	*	*	*	*	*	*
Languages Other Than En	Languages Other Than English	*	*	*	*	*	*	*
Mathematics	Mathematics	*	*	*	*	*	*	*
Performing Arts	Performing Arts	*	*	*	*	*	*	*
Sciences	Sciences	*	*	*	*	*	*	*
Social Studies	Social Studies	*	*	*	*	*	*	*
Special Education	Special Education	9	9	100%	0	0%	0	0%

Program Approval & Accreditation	Number of Class B Certificates Earned	Nationally Recognized Programs				
Programs Are Approved Yes	21	Class B No programs recognized				
Programs Are Accredited No						

<sup>\* -</sup> Information not reported for less than five test takers

## Educator Preparation Institutional Report Card

Performance on Required Content Knowledge and Pedagogy

## Birmingham-Southern College - Class B - IN ED Praxis Content Tests

X - Either an inactive program or no program in the specifiec area

		Number of Test	Number Passed	Percent Passed	Number Passed	Percent Passed	Number Passed After Three+	Percent Passed After Three+
Subject	Subtest	Takers	After One Attempt	After One Attempt	After Two Attempts	After Two Attempts	Attempts	Attempts
Elementary Education	Multiple Subjects: Reading	9	7	78%	1	11%	1	11%
	Teaching of Reading	9	9	100%	0	0%	0	0%
Special Education	Core Knowledge/Application	9	9	100%	0	0%	0	0%
	Multiple Subjects: Reading	9	7	78%	1	11%	1	11%

Program Approval & Accreditation	Number of Class B Certificates Earned	Nationally Recognized Programs				
Programs Are Approved Yes	21	Class B No programs recognized				
Programs Are Accredited No						

<sup>\* -</sup> Information not reported for less than five test takers

## Educator Preparation Institutional Report Card Performance on Required Content Knowledge and Pedagogy Birmingham-Southern College - Class B - NOT IN ED Praxis Content Tests

X - Either an inactive program or no program in the specifiec area

						Number Passed	Percent Passed
	Number of Test	Number Passed	Percent Passed	Number Passed	Percent Passed	After Three+	After Three+
Subtest	Takers	After One Attempt	After One Attempt	After Two Attempts	After Two Attempts	Attempts	Attempts
Multiple Subjects: Mathematics	9	9	100%	0	0%	0	0%
Multiple Subjects: Science	9	6	67%	2	22%	1	11%
Multiple Subjects: Social Studies	9	8	89%	0	0%	1	11%
English Language Arts	*	*	*	*	*	*	*
Languages Other Than English	*	*	*	*	*	*	*
Mathematics	*	*	*	*	*	*	*
Performing Arts	*	*	*	*	*	*	*
Sciences	*	*	*	*	*	*	*
Social Studies	*	*	*	*	*	*	*
Multiple Subjects: Mathematics	9	9	100%	0	0%	0	0%
Multiple Subjects: Science	9	6	67%	2	22%	1	11%
Multiple Subjects: Social Studies	9	8	89%	0	0%	1	11%
	Multiple Subjects: Mathematics Multiple Subjects: Science Multiple Subjects: Social Studies English Language Arts Languages Other Than English Mathematics Performing Arts Sciences Social Studies Multiple Subjects: Mathematics Multiple Subjects: Science	Multiple Subjects: Mathematics 9 Multiple Subjects: Science 9 Multiple Subjects: Social Studies 9 English Language Arts * Languages Other Than English * Mathematics * Performing Arts * Sciences * Social Studies * Multiple Subjects: Mathematics 9 Multiple Subjects: Science 9	SubtestTakersAfter One AttemptMultiple Subjects: Mathematics99Multiple Subjects: Science96Multiple Subjects: Social Studies98English Language Arts**Languages Other Than English**Mathematics**Performing Arts**Sciences**Social Studies**Multiple Subjects: Mathematics99Multiple Subjects: Science96	SubtestTakersAfter One AttemptAfter One AttemptMultiple Subjects: Mathematics99100%Multiple Subjects: Science9667%Multiple Subjects: Social Studies9889%English Language Arts***Languages Other Than English***Mathematics***Performing Arts***Sciences***Social Studies***Multiple Subjects: Mathematics99100%Multiple Subjects: Science9667%	SubtestTakersAfter One AttemptAfter Two AttemptsMultiple Subjects: Mathematics99100%0Multiple Subjects: Science9667%2Multiple Subjects: Social Studies9889%0English Language Arts****Languages Other Than English****Mathematics****Performing Arts****Sciences****Social Studies****Multiple Subjects: Mathematics99100%0Multiple Subjects: Science9667%2	Subtest         Takers         After One Attempt         After Two Attempts         After Two Attempts	SubtestNumber of Test TakersNumber Passed After One AttemptPercent Passed After Two AttemptsPercent Passed After Two AttemptsAfter Three+ After Two AttemptsMultiple Subjects: Mathematics99100%00%0Multiple Subjects: Science9667%222%1Multiple Subjects: Social Studies9889%00%1English Language Arts******Languages Other Than English*****Performing Arts*****Sciences*****Social Studies*****Multiple Subjects: Mathematics99100%00%0Multiple Subjects: Science9667%222%1

Program Approval & Accreditation	Number of Class B Certificates Earned	Nationally Recognized Programs				
Programs Are Approved Yes	21	Class B No programs recognized				
Programs Are Accredited No						

<sup>\* -</sup> Information not reported for less than five test takers

## Educator Preparation Institutional Report Card Performance on Required Content Knowledge and Pedagogy Birmingham-Southern College - Class B - edTPA

X - Either an inactive program or no program in the specifiec area

							Number Passed	Percent Passed
		Number of Test	Number Passed	Percent Passed	Number Passed	Percent Passed	After Three+	After Three+
Subject	Subtest	Takers	After One Attempt	After One Attempt	After Two Attempts	After Two Attempts	Attempts	Attempts
Career & Technical Educa	Career & Technical Education	*	*	*	*	*	*	*
Early Childhood Education	Early Childhood	*	*	*	*	*	*	*
Elementary Education	Elementary	7	7	100%	0	0%	0	0%
Languages Other Than En	World Language	*	*	*	*	*	*	*
Middle School Mathemat	Mathematics	*	*	*	*	*	*	*
Performing Arts Education	Performing Arts/Visual Arts	*	*	*	*	*	*	*
Secondary English Langug	English Language Arts	*	*	*	*	*	*	*
Secondary General Social	Geography/History/General Soci	*	*	*	*	*	*	*
Secondary Health Educati	Health Education	*	*	*	*	*	*	*
Secondary Mathematics	Mathematics	*	*	*	*	*	*	*
Secondary Physical Educa	Physical Education	*	*	*	*	*	*	*
Secondary Science	Biology/Chemistry/General Scien	*	*	*	*	*	*	*
Special Education	Special Education	*	*	*	*	*	*	*

Program Approval & Accreditation	Number of Class B Certificates Earned	Nationally Recognized Programs				
Programs Are Approved Yes	21	Class B No programs recognized				
Programs Are Accredited No						

<sup>\* -</sup> Information not reported for less than five test takers

## Educator Preparation Institutional Report Card

Performance on Required Content Knowledge and Pedagogy

None - Alternative Class A - Principles of Teaching and Learning

Program Approval & Accre	ditation	Number of Class A Certificates Earned	Nationally Recognized Programs		
Programs Are Approved	Yes				
Programs Are Accredited	No				

<sup>\* -</sup> Information not reported for less than five test takers

X - Either an inactive program or no program in the specifiec area

### Educator Preparation Institutional Report Card Performance on Required Content Knowledge and Pedagogy None - Alternative Class A - IN ED Praxis Content Tests

k.	- Information	not	renorted	for locc	than	five	tect	taker	-

Program Approval & Accreditation		Number of Class A Certificates Earned	Nationally Recognized Programs
Programs Are Approved	Yes		
Programs Are Accredited	No		

<sup>\* -</sup> Information not reported for less than five test takers X - Either an inactive program or no program in the specifiec area

#### Educator Preparation Institutional Report Card Performance on Required Content Knowledge and Pedagogy None - Alternative Class A - NOT IN ED Praxis Content Tests

Program Approval & Accre	ditation	Number of Class A Certificates Earned	Nationally Recognized Programs		
Programs Are Approved	Yes				
Programs Are Accredited	No				

<sup>\* -</sup> Information not reported for less than five test takers

X - Either an inactive program or no program in the specifiec area

### Educator Preparation Institutional Report Card Performance on Required Content Knowledge and Pedagogy Birmingham-Southern College - Alternative Class A - edTPA

X - Either an inactive program or no program in the specifiec area

							Number Passed	Percent Passed
		Number of Test	Number Passed	Percent Passed	Number Passed	Percent Passed	After Three+	After Three+
Subject	Subtest	Takers	After One Attempt	After One Attempt	After Two Attempts	After Two Attempts	Attempts	Attempts
Career & Technical Educa	Career & Technical Education	*	*	*	*	*	*	*
Early Childhood Education	Early Childhood	*	*	*	*	*	*	*
Elementary Education	Elementary	*	*	*	*	*	*	*
English for Speakers of Ot	English as an Additional Language	*	*	*	*	*	*	*
Languages Other Than En	World Language	*	*	*	*	*	*	*
Performing Arts Education	Performing Arts/Visual Arts	*	*	*	*	*	*	*
Secondary English Langug	English Language Arts	*	*	*	*	*	*	*
Secondary General Social	Geography/History/General Soci	*	*	*	*	*	*	*
Secondary Health Educati	Health Education	*	*	*	*	*	*	*
Secondary Mathematics	Mathematics	*	*	*	*	*	*	*
Secondary Physical Educa	Physical Education	*	*	*	*	*	*	*
Secondary Science	Biology/Chemistry/General Scien	*	*	*	*	*	*	*
Special Education	Special Education	*	*	*	*	*	*	*

Program Approval & Accreditation	Number of Class A Certificates Earned	Nationally Recognized Programs
Programs Are Approved Yes		
Programs Are Accredited No		

<sup>\* -</sup> Information not reported for less than five test takers

## Responses to the First-Year Teacher Survey created by the Alabama Association of Colleges for Teacher Education

Birmingham-Southern College - Teacher Response

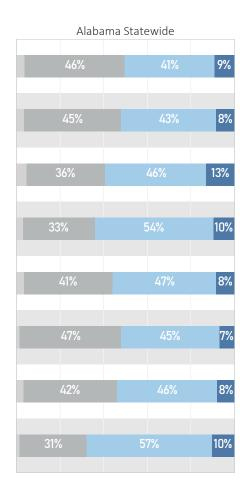


Question	Birmingham-So	uthern College	Alabama S	Alabama Statewide		
understanding of how learners grow and develop	100	)%	53%	43%		
understanding of learners' commonalities and individual differences	100	)%	52%	42%		
manage the learning environment to engage learners actively	50%	50%	7% 52%	39%		
understand the central concepts, tools of inquiry and structures of the discipline(s) he or she teaches	50%	50%	54%	42%		
create learning experiences that make discipline accessible and meaningful for learners to assure mastery of the content	50%	50%	54%	40%		
connect concepts, perspectives from varied disciplines, and interdisciplinary themes to real world problems and issues	100	)%	54%	39%		
use, design, or adapt multiple methods of assessment ot documen, monitor, and support learner progress appropriate for learning goals and objectives	100	0%	53%	41%		
implement assessments in an ethical manner and minimize bias to enable learners to display the full extent of their learning	100	)%	52%	45%		

Question	Birmingham-Southern College	Alabama Statewide			
plan instruction based on information from formative abd summative assessments as well as other sources and systematically adjust plans to meet each student's learning needs	100%	53%	43%		
understand and use a variety of intrsuctional strategies and make learning accessible to all learners	100%	50%	47%		
encourage learners to develop deep understanding of content areas, make connections across content, and applies content knowledge in meaningful ways	100%	52%	44%		
use evidence to continually evaluate the effects of my decisions on others and adapt my professional practices to better meet learners' needs	100%	55%	41%		
practice the profession in an ethical manner	100%	38%	62%		
collaborate with others to build a positive learning climate marked by respect, rigor, and responsibility	100%	43%	54%		
engage learners in critical thinking, creativity, collaboration, and communication to address authentic local and global issues	100%	49%	46%		
use assessment to engage learners in their own growth	100%	53%	41%		
select, create, and sequence learning experiences and performance tasks that support learners in reaching rigorous curriculum goals based on content standards and cross-disciplinary skills	100%	55%	39%		
plan instruction by collaborating with colleagues, specialists, community resources, families and learners to meet individual learning needs	50% 50%	51%	44%		

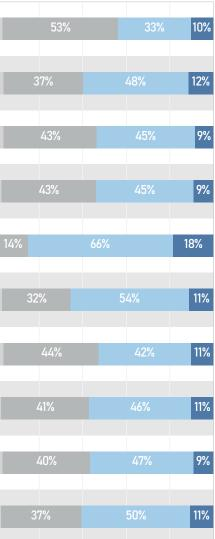
Question	Birmingha	m-Southern	College		Alabama Statewide		
engage in continuous professional learning to more effectively meet the needs of each learner		100%			50%	47%	
collaborate with learners, families, colleagues, other school professionals, and community members to ensure learner growth.	50%		50%		51%	44%	
seek appropriate leadership roles and opportunities that would alow me to take responsibility for student learning and to advance in the profession		100%			54%	40%	
has deep knowlede of current and emerging state initiatives and programs including, but not limited to the Alabama Reading Initiative (ARI); the Alabama Math, Science and Technology Initiative (AMSTI); Alabama Learning Exchange (ALEX); and Alabama Connecti	50%		50%	14%	48%	37%	
possesses knowledge of Alabama's state assessment system	50%		50%	18%	51%	29%	
integrates Alabam-wide programs and initiatives into the curriculum and instructional process.		100%		13%	56%	29%	
communicates with sudents, parents, and the public about Alabama's assessment system and major Alabama educational improvement initiatives.		100%		20%	50%	28%	
understands the expectations of the profession including the Alabama Educator Code of Ethics, the NASDTEC Model of Code of Ethics for Educators (MCEE), professional standards of practice, and relevant law and policy.	50%		50%	8%	53%	39%	

Responses to the First-Year Teacher Survey created by the Alabama Association of Colleges for Teacher Education None - Nones





## Alabama Statewide

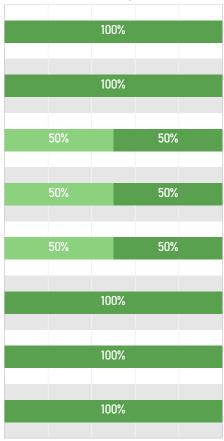


# Alabama Statewide 9% 34% 54% 11% 10% 8% 7% 6% 11%

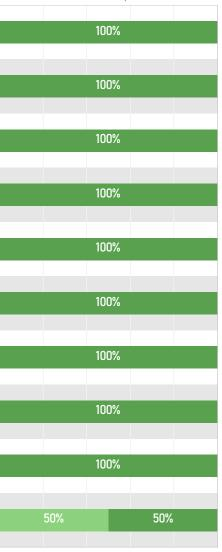
Responses to the First-Year Teacher Survey created by the Alabama Association of Colleges for Teacher Education None - Employer and Teacher Responses



## Teacher Response



## Teacher Response



## Teacher Response

