# Educator Preparation Institutional Report Card for Performance on Required Content Knowledge and Pedagogy Tests

and

Responses to the First-Year Teacher Survey created by the Alabama Association of Colleges for Teacher Education

for

The University of Alabama

Administerd by the Alabama State Department of Education

September 2021

#### **Report Card and Survey Information**

#### **Educator Preparation Institutional Report Card**

Performance on Required Content Knowledge and Pedagogy Tests

To earn an Alabama educator certificate, based on completion of a traditional approach, an applicant must complete an approved program with a prescribed grade point average (GPA) and meet assessment requirements. Prior to September 1, 2018, assessment requirements included a written test of pedagogical knowledge, Principles of Learning and Teaching (PLT), and a Praxis content test specific to the teaching field or subject for which certification is sought. Effective September 1, 2018, edTPA, a performance assessment, replaced the PLT. No exceptions are made with regard to these requirements.

Responses to the First-Year Teacher Survey created by the Alabama Association of Colleges for Teacher Education

Alabama Association of Colleges for Teacher Education members developed a survey to be administered electronically to first-year teachers who, during the 2017-2018 school year, completed an Alabama State Board of Education-approved undergraduate (Class B) or alternative master's degree (Class A) program leading to their first or initial Professional Educator Certificate. A companion survey was administered electronically to the employers of those first-year teachers. Data provided in this report include a summary of survey categories and the percentage of first-year teachers who strongly agreed, agreed, disagreed, or strongly disagreed that their program prepared them to teach successfully. The data also provide the percentage of employers who rated their first-year teachers as teacher leader, effective teacher, emerging teacher, or ineffective teacher.

## Educator Preparation Institutional Report Card Performance on Required Content Knowledge and Pedagogy

The University of Alabama - Program Information

#### Program Approval & Accreditation

| Programs Are Approved   | Yes |
|-------------------------|-----|
| Programs Are Accredited | Yes |

| Number of Class B Certificates Earned | Number of Class A Certificates Earned |
|---------------------------------------|---------------------------------------|
| 481                                   | 39                                    |

#### Nationally Recognized Programs

| Class B  | Mathematics       | National Association for Teachers of Mathematics                      |
|----------|-------------------|---|
|          | Music Education   | National Association for Schools of Music                             |
| Class A  | Library Media     | American Library Association  |
|          | Mathematics       | National Association for Teachers of Mathematics                      |
|          | Music Education   | National Association for Schools of Music                             |
|          | School Counselor  | Council for Accreditation of Counseling and Related Educational Progr |
| Class AA | Music Education   | National Association for Schools of Music                             |
|          | School Counselor  | Council for Accreditation of Counseling and Related Educational Progr |
|          | School Psychology | National Association of School Psychologists                          |
|          |                   |   |

Performance on Required Content Knowledge and Pedagogy

#### The University Of Alabama - Bachelor's - Principles of Teaching and Learning

\* - Information not reported for less than five test takers

Number of Class B Certificates Earned 481

| X - Either an inactive program or no program in the specifiec at | X - Either ar | er an inactive | program | or no | program | in | the | specifiec | are |
|--|---------------|----------------|---------|-------|---------|----|-----|-----------|-----|
|--|---------------|----------------|---------|-------|---------|----|-----|-----------|-----|

| X - Either an inactive program or no program | m in the specifiec area      | Number of Test   | Number Passed<br>After One | Percent Passed<br>After One | Number Passed<br>After Two | Percent Passed<br>After Two | Number Passed<br>After Three or | Percent Passed<br>After Three or |
|--|------------------------------|------------------|----------------------------|-----------------------------|----------------------------|-----------------------------|---------------------------------|----------------------------------|
|  |                              | Nulliber of rest |                            |                             |                            |                             |                                 |                                  |
| Test Heading                                 | Subtest                      | Takers           | Attempt                    | Attempt                     | Attempts                   | Attempts                    | more Attempts                   | more Attempts                    |
| Early Childhood Education                    | Early Childhood Education    | *                | *                          | *                           | *                          | *                           | *                               | *                                |
| English Language Arts                        | English Language Arts        | *                | *                          | *                           | *                          | *                           | *                               | *                                |
| Languages Other than English                 | Languages Other than English | *                | *                          | *                           | *                          | *                           | *                               | *                                |
| Performing Arts                              | Performing Arts              | *                | *                          | *                           | *                          | *                           | *                               | *                                |
| Sciences                                     | Sciences                     | *                | *                          | *                           | *                          | *                           | *                               | *                                |

| Nationally Recognized Programs |                 |  |  |  |  |  |
|--------------------------------|-----------------|--|--|--|--|--|
| Class B                        | Mathematics     | National Association for Teachers of Mathematics |  |  |  |  |
|                                | Music Education | National Association for Schools of Music        |  |  |  |  |
|                                | Class B         | Widthematics                                     |  |  |  |  |

Performance on Required Content Knowledge and Pedagogy

#### The University Of Alabama - Bachelor's - IN ED Praxis Content Tests

\* - Information not reported for less than five test takers

X - Either an inactive program or no program in the specifiec area

| X - Either an inactive program or no program in the specifiec area |                             |                |                   | Percent Passed | Number Passed | Percent Passed | Number Passed  | Percent Passed |
|--|-----------------------------|----------------|-------------------|----------------|---------------|----------------|----------------|----------------|
|  |                             | Number of Test | Number Passed     | After One      | After Two     | After Two      | After Three or | After Three or |
| Test Heading   | Subtest                     | Takers         | After One Attempt | Attempt        | Attempts      | Attempts       | more Attempts  | more Attempts  |
| Early Childhood Education  | Early Childhood Education   | 159            | 154               | 97%            | 0             | 0%             | 5              | 3%             |
|  | Teaching Reading            | 158            | 146               | 92%            | 1             | 1%             | 11             | 7%             |
| Elementary Education   | Multiple Subjects: Reading  | 137            | 119               | 87%            | 0             | 0%             | 18             | 13%            |
|  | Teaching of Reading         | 136            | 131               | 96%            | 0             | 0%             | 5              | 4%             |
| Health/Physical Education  | Health/Physical Education   | 8              | 8                 | 100%           | 0             | 0%             | 0              | 0%             |
| Special Education  | Core Knowledge/ Application | 65             | 63                | 97%            | 0             | 0%             | 2              | 3%             |
|  | Early Childhood Education   | 41             | 37                | 90%            | 0             | 0%             | 4              | 10%            |
|  | Multiple Subjects: Reading  | 43             | 32                | 74%            | 0             | 0%             | 11             | 26%            |

| Program Approval & Accre | ditation | Nationally I | Recognized Programs |  |
|--------------------------|----------|--------------|---------------------|--|
| Programs Are Approved    | Yes      | Class B      | Mathematics         | National Association for Teachers of Mathematics |
| Programs Are Accredited  | Yes      |              | Music Education     | National Association for Schools of Music        |
|                          |          |              |                     |  |

Number of Class B Certificates Earned

481

Performance on Required Content Knowledge and Pedagogy

#### The University Of Alabama - Bachelor's - NOT IN ED Praxis Content Tests

Number of Class B Certificates Earned 481

| * - Information not reported for less than five test takers        |  |
|--|--|
| X - Either an inactive program or no program in the specifiec area |  |

| X - Either an inactive program or no program i | n the specifiec area              |                |                   | Percent Passed | Number Passed | Percent Passed | Number Passed  | Percent Passed |
|--|-----------------------------------|----------------|-------------------|----------------|---------------|----------------|----------------|----------------|
|  |                                   | Number of Test | Number Passed     | After One      | After Two     | After Two      | After Three or | After Three or |
| Test Heading                                   | Subtest                           | Takers         | After One Attempt | Attempt        | Attempts      | Attempts       | more Attempts  | more Attempts  |
| Elementary Education                           | Multiple Subjects: Mathematics    | 137            | 131               | 96%            | 0             | 0%             | 6              | 4%             |
|  | Multiple Subjects: Science        | 137            | 115               | 84%            | 1             | 1%             | 21             | 15%            |
|  | Multiple Subjects: Social Studies | 137            | 120               | 88%            | 1             | 1%             | 16             | 12%            |
| English Language Arts                          | English Language Arts             | 22             | 22                | 100%           | 0             | 0%             | 0              | 0%             |
| Languages Other than English                   | Languages Other than English      | *              | *                 | *              | *             | *              | *              | *              |
| Mathematics                                    | Mathematics                       | *              | *                 | *              | *             | *              | *              | *              |
| Performing Arts                                | Performing Arts                   | 13             | 12                | 92%            | 0             | 0%             | 1              | 8%             |
| Sciences                                       | Sciences                          | 6              | 4                 | 67%            | 0             | 0%             | 2              | 33%            |
| Social Studies                                 | Social Studies                    | 15             | 12                | 80%            | 0             | 0%             | 3              | 20%            |
| Special Education                              | Multiple Subjects: Mathematics    | 43             | 40                | 93%            | 0             | 0%             | 3              | 7%             |
|  | Multiple Subjects: Science        | 43             | 37                | 86%            | 0             | 0%             | 6              | 14%            |
|  | Multiple Subjects: Social Studies | 43             | 38                | 88%            | 1             | 2%             | 4              | 9%             |

| Program Approval & Accreditation | Nationally | Nationally Recognized Programs |  |  |  |  |  |
|----------------------------------|------------|--------------------------------|--|--|--|--|--|
| Programs Are Approved Yes        | Class B    | Mathematics                    | National Association for Teachers of Mathematics |  |  |  |  |
| Programs Are Accredited Yes      |            | Music Education                | National Association for Schools of Music        |  |  |  |  |
|                                  |            |                                |  |  |  |  |  |

#### Educator Preparation Institutional Report Card Performance on Required Content Knowledge and Pedagogy The University Of Alabama - Bachelor's - edTPA

\* - Information not reported for less than five test takers

X - Either an inactive program or no program in the specifiec area

| X - Either an inactive program or no program | in the specifiec area     | Number of Test | Number Passed     | Percent Passed<br>After One | Number Passed<br>After Two | Percent Passed<br>After Two | Number Passed<br>After Three or | Percent Passed<br>After Three or |
|--|---------------------------|----------------|-------------------|-----------------------------|----------------------------|-----------------------------|---------------------------------|----------------------------------|
| Test Heading                                 | Subtest                   | Takers         | After One Attempt | Attempt                     | Attempts                   | Attempts                    | more Attempts                   | more Attempts                    |
| Early Childhood Education                    | Early Childhood Education | 22             | 21                | 95%                         | 0                          | 0%                          | 1                               | 5%                               |
| Elementary Education                         | Elementary Education      | 137            | 128               | 93%                         | 1                          | 1%                          | 8                               | 6%                               |
| English Language Arts                        | English Language Arts     | 22             | 22                | 100%                        | 0                          | 0%                          | 0                               | 0%                               |
| Health/Physical Education                    | Health/Physical Education | 8              | 6                 | 75%                         | 0                          | 0%                          | 2                               | 25%                              |
| Mathematics                                  | Mathematics               | *              | *                 | *                           | *                          | *                           | *                               | *                                |
| Performing Arts                              | Performing Arts           | 13             | 13                | 100%                        | 0                          | 0%                          | 0                               | 0%                               |
| Sciences                                     | Sciences                  | 6              | 6                 | 100%                        | 0                          | 0%                          | 0                               | 0%                               |
| Social Studies                               | Social Studies            | 15             | 15                | 100%                        | 0                          | 0%                          | 0                               | 0%                               |
| Special Education                            | Special Education         | 24             | 24                | 100%                        | 0                          | 0%                          | 0                               | 0%                               |

#### Program Approval & Accreditation Nationally Recognized Programs Programs Are Approved Class B National Association for Teachers of Mathematics Mathematics Programs Are Accredited Yes Music Education National Association for Schools of Music

Number of Class B Certificates Earned

481

Performance on Required Content Knowledge and Pedagogy

The University Of Alabama - Alternative Master's - Principles of Teaching and Learning

\* - Information not reported for less than five test takers

| X - Either an inactive program or no program in the spe | cifiec area |
|---|-------------|
|---|-------------|

| X - Either an inactive program or no program | in the specifiec area        |                |                   | Percent Passed | Number Passed | Percent Passed | Number Passed  | Percent Passed |
|--|------------------------------|----------------|-------------------|----------------|---------------|----------------|----------------|----------------|
|  |                              | Number of Test | Number Passed     | After One      | After Two     | After Two      | After Three or | After Three or |
| Test Heading                                 | Subtest                      | Takers         | After One Attempt | Attempt        | Attempts      | Attempts       | more Attempts  | more Attempts  |
| Languages Other than English                 | Languages Other than English | *              | *                 | *              | *             | *              | *              | *              |
| Performing Arts                              | Performing Arts              | *              | *                 | *              | *             | *              | *              | *              |

| Program Approval & Accreditation      | Nationally I | Recognized Programs |   |
|---------------------------------------|--------------|---------------------|---|
| Programs Are Approved Yes             | Class A      | Library Media       | American Library Association                                  |
| Programs Are Accredited Yes           |              | Mathematics         | National Association for Teachers of Mathematics              |
|                                       |              | Music Education     | National Association for Schools of Music                     |
| Number of Class A Certificates Earned |              | School Counselor    | Council for Accreditation of Counseling and Related Educatio. |
| 30                                    |              |                     |   |

Performance on Required Content Knowledge and Pedagogy

#### The University Of Alabama - Alternative Master's - IN ED Praxis Content Tests

\* - Information not reported for less than five test takers

| X - Either an inactive program | or no program in | the specifiec area |
|--------------------------------|------------------|--------------------|
|--------------------------------|------------------|--------------------|

| X - Either an inactive program or no program | n the specifiec area        | Number of Test | Number Passed     | Percent Passed<br>After One | Number Passed<br>After Two | Percent Passed<br>After Two | Number Passed<br>After Three or | Percent Passed<br>After Three or |
|--|-----------------------------|----------------|-------------------|-----------------------------|----------------------------|-----------------------------|---------------------------------|----------------------------------|
| Test Heading                                 | Subtest                     | Takers         | After One Attempt | Attempt                     | Attempts                   | Attempts                    | more Attempts                   | more Attempts                    |
| Early Childhood Education                    | Early Childhood Education   | *              | *                 | *                           | *                          | *                           | *                               | *                                |
|  | Teaching Reading            | *              | *                 | *                           | *                          | *                           | *                               | *                                |
| Elementary Education                         | Multiple Subjects: Reading  | *              | *                 | *                           | *                          | *                           | *                               | *                                |
|  | Teaching of Reading         | *              | *                 | *                           | *                          | *                           | *                               | *                                |
| Special Education                            | Core Knowledge/ Application | *              | *                 | *                           | *                          | *                           | *                               | *                                |
|  | Early Childhood Education   | *              | *                 | *                           | *                          | *                           | *                               | *                                |
|  | Multiple Subjects: Reading  | *              | *                 | *                           | *                          | *                           | *                               | *                                |

| Drogram | Annroval & Accredit | ation   |
|---------|---------------------|---------|
| Program | Approval & Accrean  | (11110) |

Programs Are Approved Programs Are Accredited Yes

Number of Class A Certificates Earned

39

#### Nationally Recognized Programs

| Class A | Library Media    | American Library Association                                 |
|---------|------------------|--|
|         | Mathematics      | National Association for Teachers of Mathematics             |
|         | Music Education  | National Association for Schools of Music                    |
|         | School Counselor | Council for Accreditation of Counseling and Related Educatio |

Performance on Required Content Knowledge and Pedagogy

### The University Of Alabama - Alternative Master's - NOT IN ED Praxis Content Tests

\* - Information not reported for less than five test takers

| X - Either an inactive program or no program in t | h <mark>e specifiec area</mark>         |                |                   |                   | Number Passed | Percent Passed | Number Passed  | Percent Passed |
|---|---|----------------|-------------------|-------------------|---------------|----------------|----------------|----------------|
|   |   | Number of Test | Number Passed     | Percent Passed    | After Two     | After Two      | After Three or | After Three or |
| Test Heading                                      | Subtest                                 | Takers         | After One Attempt | After One Attempt | Attempts      | Attempts       | more Attempts  | more Attempts  |
| Elementary Education                              | Multiple Subjects: Mathematics          | *              | *                 | *                 | *             | *              | *              | *              |
|   | Multiple Subjects: Science              | *              | *                 | *                 | *             | *              | *              | *              |
|   | Multiple Subjects: Social Studies       | *              | *                 | *                 | *             | *              | *              | *              |
| English for Speakers of Other Languages           | English for Speakers of Other Languages | *              | *                 | *                 | *             | *              | *              | *              |
| Languages Other than English                      | Languages Other than English            | *              | *                 | *                 | *             | *              | *              | *              |
| Mathematics                                       | Mathematics                             | 15             | 14                | 93%               | 0             | 0%             | 1              | 7%             |
| Performing Arts                                   | Performing Arts                         | *              | *                 | *                 | *             | *              | *              | *              |
| Sciences  | Sciences                                | 8              | 8                 | 100%              | 0             | 0%             | 0              | 0%             |
| Social Studies                                    | Social Studies                          | *              | *                 | *                 | *             | *              | *              | *              |
| Special Education                                 | Multiple Subjects: Mathematics          | *              | *                 | *                 | *             | *              | *              | *              |
|   | Multiple Subjects: Science              | *              | *                 | *                 | *             | *              | *              | *              |
|   | Multiple Subjects: Social Studies       | *              | *                 | *                 | *             | *              | *              | *              |

| Program Approval & Accreditation      | Nationally Recognized Programs |                  |  |  |  |  |  |
|---------------------------------------|--------------------------------|------------------|--|--|--|--|--|
| Programs Are Approved Yes             | Class A                        | Library Media    | American Library Association                                 |  |  |  |  |
| Programs Are Accredited Yes           |                                | Mathematics      | National Association for Teachers of Mathematics             |  |  |  |  |
|                                       |                                | Music Education  | National Association for Schools of Music                    |  |  |  |  |
| Number of Class A Certificates Earned |                                | School Counselor | Council for Accreditation of Counseling and Related Educatio |  |  |  |  |
| 39                                    |                                |                  |  |  |  |  |  |

#### Educator Preparation Institutional Report Card Performance on Required Content Knowledge and Pedagogy The University Of Alabama - Alternative Master's - edTPA

\* - Information not reported for less than five test takers

| X - Either an inactive | program o | or no | program | in th | ne specifiec | area |
|------------------------|-----------|-------|---------|-------|--------------|------|
|------------------------|-----------|-------|---------|-------|--------------|------|

| ··· =                                   |   |                | Number Passed | Percent Passed | Number Passed | Percent Passed | Number Passed  | Percent Passed |
|---|---|----------------|---------------|----------------|---------------|----------------|----------------|----------------|
|   |   | Number of Test | After One     | After One      | After Two     | After Two      | After Three or | After Three or |
| Test Heading                            | Subtest                                 | Takers         | Attempt       | Attempt        | Attempts      | Attempts       | more Attempts  | more Attempts  |
| Early Childhood Education               | Early Childhood Education               | *              | *             | *              | *             | *              | *              | *              |
| Elementary Education                    | Elementary Education                    | *              | *             | *              | *             | *              | *              | *              |
| English for Speakers of Other Languages | English for Speakers of Other Languages | *              | *             | *              | *             | *              | *              | *              |
| Mathematics                             | Mathematics                             | 15             | 15            | 100%           | 0             | 0%             | 0              | 0%             |
| Performing Arts                         | Performing Arts                         | *              | *             | *              | *             | *              | *              | *              |
| Sciences                                | Sciences                                | 8              | 7             | 88%            | 0             | 0%             | 1              | 13%            |
| Social Studies                          | Social Studies                          | *              | *             | *              | *             | *              | *              | *              |
| Special Education                       | Special Education                       | *              | *             | *              | *             | *              | *              | *              |

| Program Approval & Accreditation      | Nationally | Recognized Programs |  |
|---------------------------------------|------------|---------------------|--|
| Programs Are Approved Yes             | Class A    | Library Media       | American Library Association                                 |
| Programs Are Accredited Yes           |            | Mathematics         | National Association for Teachers of Mathematics             |
|                                       |            | Music Education     | National Association for Schools of Music                    |
| Number of Class A Certificates Earned |            | School Counselor    | Council for Accreditation of Counseling and Related Educatio |
| 39                                    |            |                     |  |

The University of Alabama - Teacher Responses





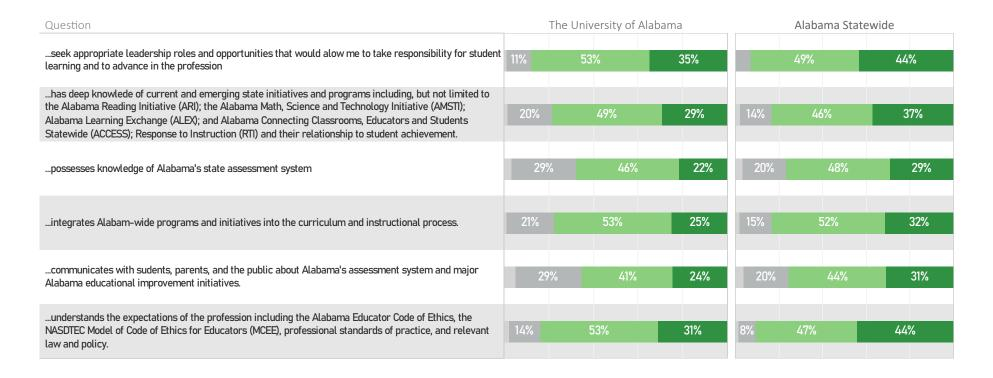
The University of Alabama - Teacher Responses





The University of Alabama - Teacher Responses





The University of Alabama - Employer Responses





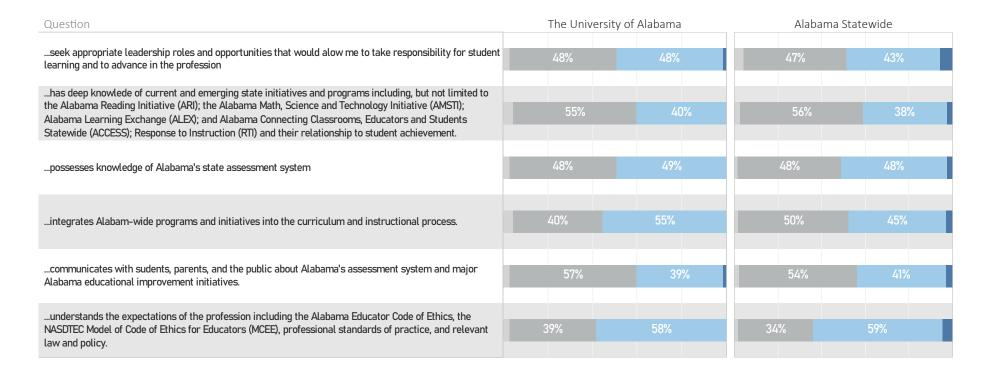
The University of Alabama - Employer Responses



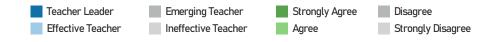


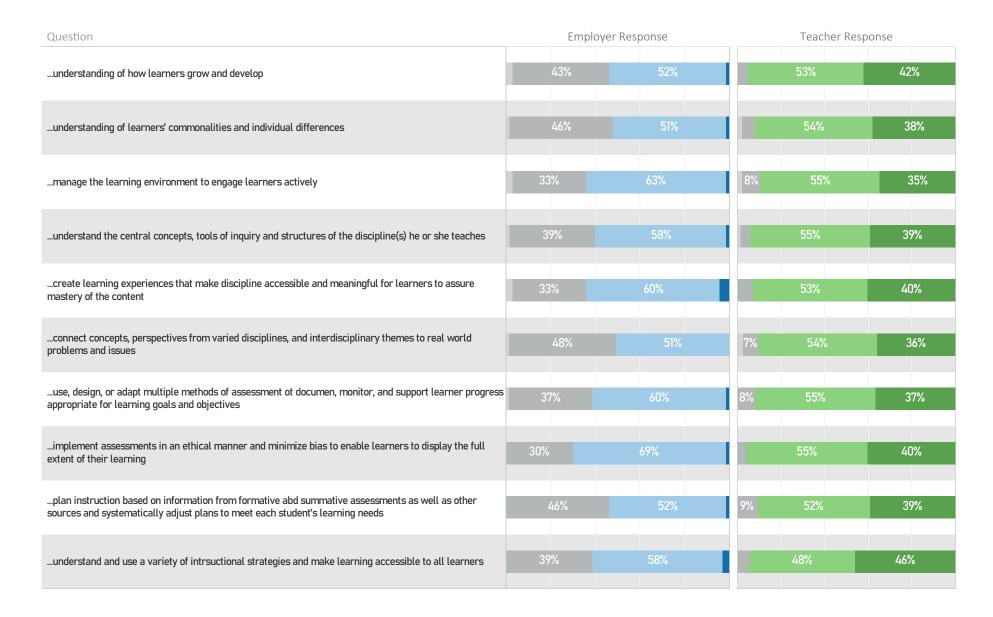
The University of Alabama - Employer Responses



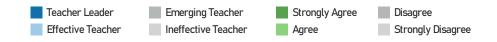


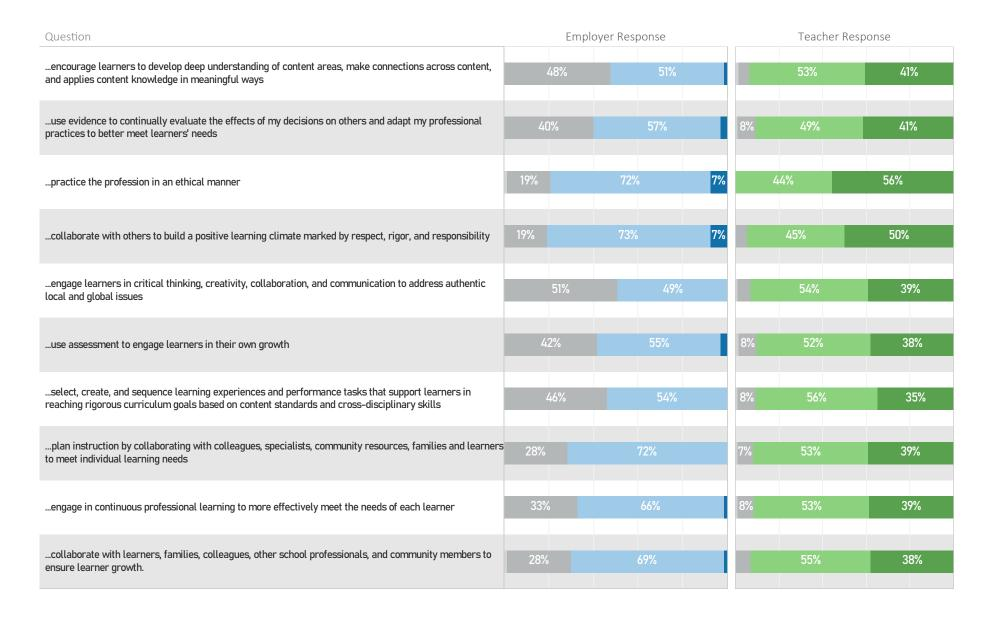
The University of Alabama - Employer and Teacher Responses





The University of Alabama - Employer and Teacher Responses





The University of Alabama - Employer and Teacher Responses

