# Educator Preparation Institutional Report Card for Performance on Required Content Knowledge and Pedagogy Tests

and

Responses to the First-Year Teacher Survey created by the Alabama Association of Colleges for Teacher Education

for

The University of Alabama

Administerd by the Alabama State Department of Education

September 2022

## **Report Card and Survey Information**

### **Educator Preparation Institutional Report Card**

Performance on Required Content Knowledge and Pedagogy Tests

To earn an Alabama educator certificate, based on completion of a traditional approach, an applicant must complete an approved program with a prescribed grade point average (GPA) and meet assessment requirements. Prior to September 1, 2018, assessment requirements included a written test of pedagogical knowledge, Principles of Learning and Teaching (PLT), and a Praxis content test specific to the teaching field or subject for which certification is sought. Effective September 1, 2018, edTPA, a performance assessment, replaced the PLT. No exceptions are made with regard to these requirements.

Responses to the First-Year Teacher Survey created by the Alabama Association of Colleges for Teacher Education

Alabama Association of Colleges for Teacher Education members developed a survey to be administered electronically to first-year teachers who, during the 2017-2018 school year, completed an Alabama State Board of Education-approved undergraduate (Class B) or alternative master's degree (Class A) program leading to their first or initial Professional Educator Certificate. A companion survey was administered electronically to the employers of those first-year teachers. Data provided in this report include a summary of survey categories and the percentage of first-year teachers who strongly agreed, agreed, disagreed, or strongly disagreed that their program prepared them to teach successfully. The data also provide the percentage of employers who rated their first-year teachers as teacher leader, effective teacher, emerging teacher, or ineffective teacher.

### Educator Preparation Institutional Report Card Performance on Required Content Knowledge and Pedagogy The University of Alabama - Program Information

### Program Approval & Accreditation

Programs Are Approved	Yes
Programs Are Accredited	Yes

Number of Class B Certificates Earned	Number of Class A Certificates Earned
362	19

### Nationally Recognized Programs

Class B	Mathematics	National Council for Teachers of Mathematics
	Music Education	National Association for Schools of Music
Class A	Library Media	American Library Association
	Mathematics	National Council for Teachers of Mathematics
	Music Education	National Association for Schools of Music
	School Counselor	Council for Accreditation of Counseling and Related Educational Progr.
Class AA	Music Education	National Association for Schools of Music
	School Counselor	Council for Accreditation of Counseling and Related Educational Progr.
	School Psychology	National Association of School Psychologists
Doctorate	Music Education	National Association for Schools of Music
	School Psychology	National Association of School Psychologists

### Educator Preparation Institutional Report Card Performance on Required Content Knowledge and Pedagogy None - Bachelor's - Principles of Teaching and Learning

k	Information	not	reported	for locc	than	five	toct	tak	ore
-	iniormation	not	reportea	TOT less	tnan	nve	test	Take	ers

Number of Class B Certificates Earned 362

Program Approval & Accreditation	Nationally I	Nationally Recognized Programs					
Programs Are Approved Yes	Class B	Mathematics	National Council for Teachers of Mathematics				
Programs Are Accredited Yes		Music Education	National Association for Schools of Music				

<sup>\* -</sup> Information not reported for less than five test takers

X - Either an inactive program or no program in the specifiec area

Performance on Required Content Knowledge and Pedagogy

The University of Alabama - Bachelor's - NOT IN ED Praxis Content Tests

<sup>\* -</sup> Information not reported for less than five test takers

X - Either an inactive program or r	no proaram in	the specifiec area
-------------------------------------	---------------	--------------------

X - Either an inactive program or no program in	the specifiec area			Percent Passed	Number Passed	Percent Passed	Number Passed	Percent Passed
		Number of Test	Number Passed	After One	After Two	After Two	After Three or	After Three or
Test Heading	Subtest	Takers	After One Attempt	Attempt	Attempts	Attempts	more Attempts	more Attempts
Elementary Education	Multiple Subjects: Mathematics	118	110	93%	0	0%	8	7%
	Multiple Subjects: Science	118	92	78%	2	2%	24	20%
	Multiple Subjects: Social Studies	118	92	78%	1	1%	25	21%
English Language Arts	English Language Arts	9	9	100%	0	0%	0	0%
Languages Other than English	Languages Other than English	*	*	*	*	*	*	*
Mathematics	Mathematics	*	*	*	*	*	*	*
Performing Arts	Performing Arts	10	10	100%	0	0%	0	0%
Sciences	Sciences	*	*	*	*	*	*	*
Social Studies	Social Studies	15	10	67%	0	0%	5	33%
Special Education	Multiple Subjects: Mathematics	25	22	88%	0	0%	3	12%
	Multiple Subjects: Science	25	21	84%	0	0%	4	16%
	Multiple Subjects: Social Studies	25	21	84%	1	4%	3	12%

Nationally F	Recognized Programs	
Class B	Mathematics	National Council for Teachers of Mathematics
	Music Education	National Association for Schools of Music
		- Wathernatios

Number of Class B Certificates Earned

362

Performance on Required Content Knowledge and Pedagogy

The University of Alabama - Bachelor's - IN ED Praxis Content Tests

X - Either an inactive program or no program in the specifiec area

X - Either an inactive program or no prog	ram in the specifiec area			Percent Passed	Number Passed	Percent Passed	Number Passed	Percent Passed
		Number of Test	Number Passed	After One	After Two	After Two	After Three or	After Three or
Test Heading	Subtest	Takers	After One Attempt	Attempt	Attempts	Attempts	more Attempts	more Attempts
Early Childhood Education	Early Childhood Education	133	131	98%	0	0%	2	2%
	Teaching Reading	131	100	76%	0	0%	31	24%
Elementary Education	Multiple Subjects: Reading	94	87	93%	0	0%	7	7%
	Teaching of Reading	117	92	79%	0	0%	25	21%
Health/Physical Education	Health/Physical Education	8	7	88%	0	0%	1	13%
Special Education	Core Knowledge/ Application	40	37	93%	0	0%	3	8%
	Early Childhood Education	32	31	97%	0	0%	1	3%
	Multiple Subjects: Reading	24	22	92%	0	0%	2	8%

#### Program Approval & Accreditation

Programs Are Approved Programs Are Accredited Yes

#### Nationally Recognized Programs

Class B National Council for Teachers of Mathematics Mathematics Music Education National Association for Schools of Music

Number of Class B Certificates Earned

362

<sup>\* -</sup> Information not reported for less than five test takers

### Educator Preparation Institutional Report Card Performance on Required Content Knowledge and Pedagogy The University of Alabama - Bachelor's - edTPA

<sup>\* -</sup> Information not reported for less than five test takers

X - Either a	n inactive	proaram	or no	proaram	in t	he specifiec area

X - Either an inactive program or no prog	gram in the specifiec area			Percent Passed	Number Passed	Percent Passed	Number Passed	Percent Passed
		Number of Test	Number Passed	After One	After Two	After Two	After Three or	After Three or
Test Heading	Subtest	Takers	After One Attempt	Attempt	Attempts	Attempts	more Attempts	more Attempts
Early Childhood Education	Early Childhood Education	15	13	87%	1	7%	1	7%
Elementary Education	Elementary Education	118	111	94%	0	0%	7	6%
English Language Arts	English Language Arts	9	9	100%	0	0%	0	0%
Health/Physical Education	Health/Physical Education	8	5	63%	0	0%	3	38%
Mathematics	Mathematics	*	*	*	*	*	*	*
Performing Arts	Performing Arts	10	10	100%	0	0%	0	0%
Sciences	Sciences	*	*	*	*	*	*	*
Social Studies	Social Studies	15	15	100%	0	0%	0	0%
Special Education	Special Education	8	8	100%	0	0%	0	0%

#### Program Approval & Accreditation Nationally Recognized Programs Programs Are Approved Class B National Council for Teachers of Mathematics Mathematics Programs Are Accredited Yes Music Education National Association for Schools of Music

Number of Class B Certificates Earned

362

Performance on Required Content Knowledge and Pedagogy None - Alternative Master's - Principles of Teaching and Learning

\* - Information not reported for less than five test takers

Program Approva	l & Accred	itation
-----------------	------------	---------

Programs Are Approved Yes
Programs Are Accredited Yes

Number of Class A Certificates Earned

19

#### Nationally Recognized Programs

Class A	Library Media	American Library Association
	Mathematics	National Council for Teachers of Mathematics
	Music Education	National Association for Schools of Music
	School Counselor	Council for Accreditation of Counseling and Related Educatio

X - Either an inactive program or no program in the specifiec area

Performance on Required Content Knowledge and Pedagogy

The University of Alabama - Alternative Master's - IN ED Praxis Content Tests

<sup>\* -</sup> Information not reported for less than five test takers

X - Either an inactive program or no progra	am in the specifiec area			Percent Passed	Number Passed	Percent Passed	Number Passed	Percent Passed
		Number of Test	Number Passed	After One	After Two	After Two	After Three or	After Three or
Test Heading	Subtest	Takers	After One Attempt	Attempt	Attempts	Attempts	more Attempts	more Attempts
Early Childhood Education	Early Childhood Education	*	*	*	*	*	*	*
	Teaching Reading	*	*	*	*	*	*	*
Elementary Education	Multiple Subjects: Reading	*	*	*	*	*	*	*
	Teaching of Reading	*	*	*	*	*	*	*
Special Education	Core Knowledge/ Application	*	*	*	*	*	*	*
	Multiple Subjects: Reading	*	*	*	*	*	*	*

Program Approval & Accreditation	Nationally Recognized Programs						
Programs Are Approved Yes	Class A	Library Media	American Library Association				
Programs Are Accredited Yes	Mathematics		National Council for Teachers of Mathematics				
		Music Education	National Association for Schools of Music				
Number of Class A Certificates Earned		School Counselor	Council for Accreditation of Counseling and Related Educatio				
10							

Performance on Required Content Knowledge and Pedagogy

The University of Alabama - Alternative Master's - NOT IN ED Praxis Content Tests

<sup>\* -</sup> Information not reported for less than five test takers

X - Either an inactiv	e program	or no	program	in	the	specifiec	area
-----------------------	-----------	-------	---------	----	-----	-----------	------

X - Either an inactive program or no program in	the specifiec area				Number Passed	Percent Passed	Number Passed	Percent Passed
		Number of Test	Number Passed	Percent Passed	After Two	After Two	After Three or	After Three or
Test Heading	Subtest	Takers	After One Attempt	After One Attempt	Attempts	Attempts	more Attempts	more Attempts
Elementary Education	Multiple Subjects: Mathematics	*	*	*	*	*	*	*
	Multiple Subjects: Science	*	*	*	*	*	*	*
	Multiple Subjects: Social Studies	*	*	*	*	*	*	*
English Language Arts	English Language Arts	*	*	*	*	*	*	*
Mathematics	Mathematics	6	6	100%	0	0%	0	0%
Performing Arts	Performing Arts	*	*	*	*	*	*	*
Sciences	Sciences	*	*	*	*	*	*	*
Social Studies	Social Studies	*	*	*	*	*	*	*
Special Education	Multiple Subjects: Mathematics	*	*	*	*	*	*	*
	Multiple Subjects: Science	*	*	*	*	*	*	*
	Multiple Subjects: Social Studies	*	*	*	*	*	*	*

Program Approval & Accreditation	Nationally Recognized Programs					
Programs Are Approved Yes	Class A	Library Media	American Library Association			
Programs Are Accredited Yes		Mathematics	National Council for Teachers of Mathematics			
		Music Education	National Association for Schools of Music			
Number of Class A Certificates Earned		School Counselor	Council for Accreditation of Counseling and Related Educatio			
19						

### Educator Preparation Institutional Report Card Performance on Required Content Knowledge and Pedagogy The University of Alabama - Alternative Master's - edTPA

* - Information not reported for less than five test takers
X - Either an inactive program or no program in the specifiec area

X - Either an inactive program or no pro	ogram in the specifiec area		Number Passed	Percent Passed	Number Passed	Percent Passed	Number Passed	Percent Passed
		Number of Test	After One	After One	After Two	After Two	After Three or	After Three or
Test Heading	Subtest	Takers	Attempt	Attempt	Attempts	Attempts	more Attempts	more Attempts
Elementary Education	Elementary Education	*	*	*	*	*	*	*
English Language Arts	English Language Arts	*	*	*	*	*	*	*
Mathematics	Mathematics	6	6	100%	0	0%	0	0%
Performing Arts	Performing Arts	*	*	*	*	*	*	*
Sciences	Sciences	*	*	*	*	*	*	*
Social Studies	Social Studies	*	*	*	*	*	*	*
Special Education	Special Education	*	*	*	*	*	*	*

Program Approval & Accreditation	Nationally	Recognized Programs	
Programs Are Approved Yes	Class A	Library Media	American Library Association
Programs Are Accredited Yes		Mathematics	National Council for Teachers of Mathematics
		Music Education	National Association for Schools of Music
Number of Class A Certificates Earned		School Counselor	Council for Accreditation of Counseling and Related Educatio
19			

The University of Alabama - Teacher Response





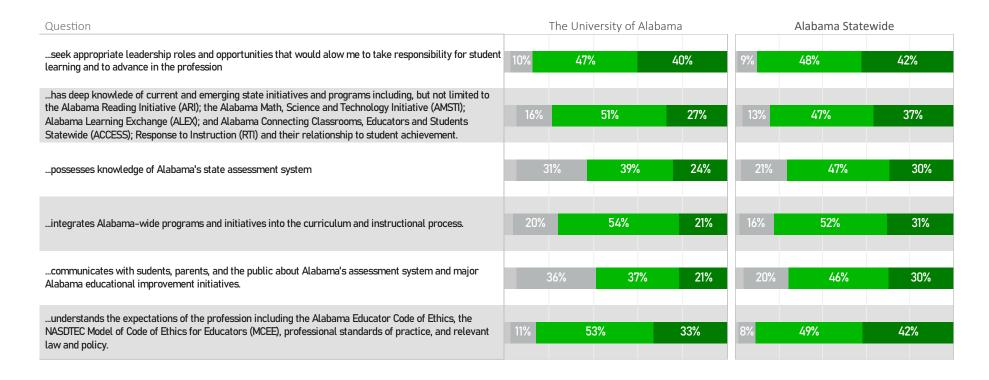
The University of Alabama - Teacher Response





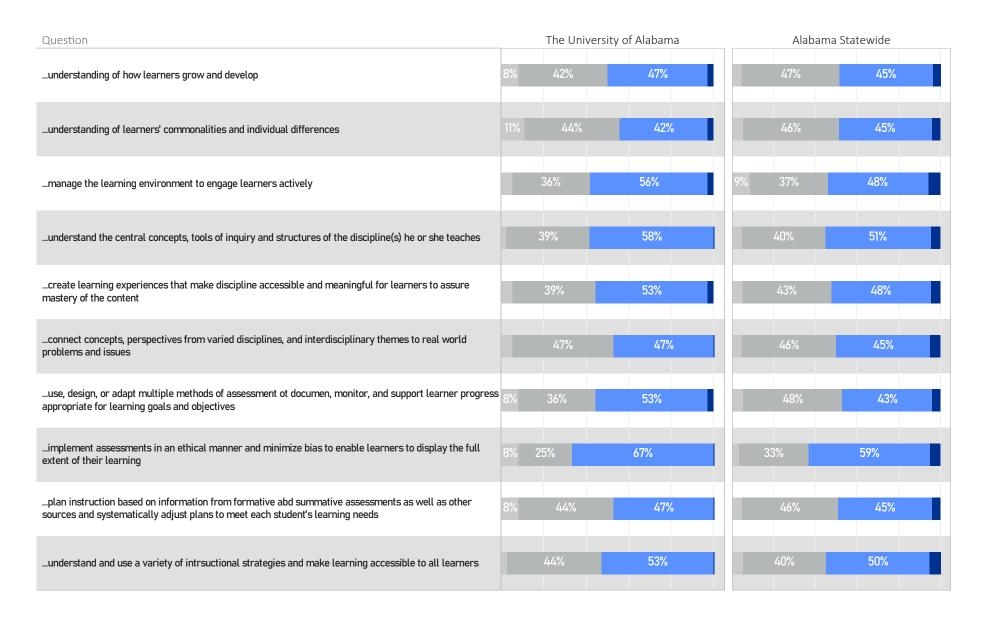
The University of Alabama - Teacher Response





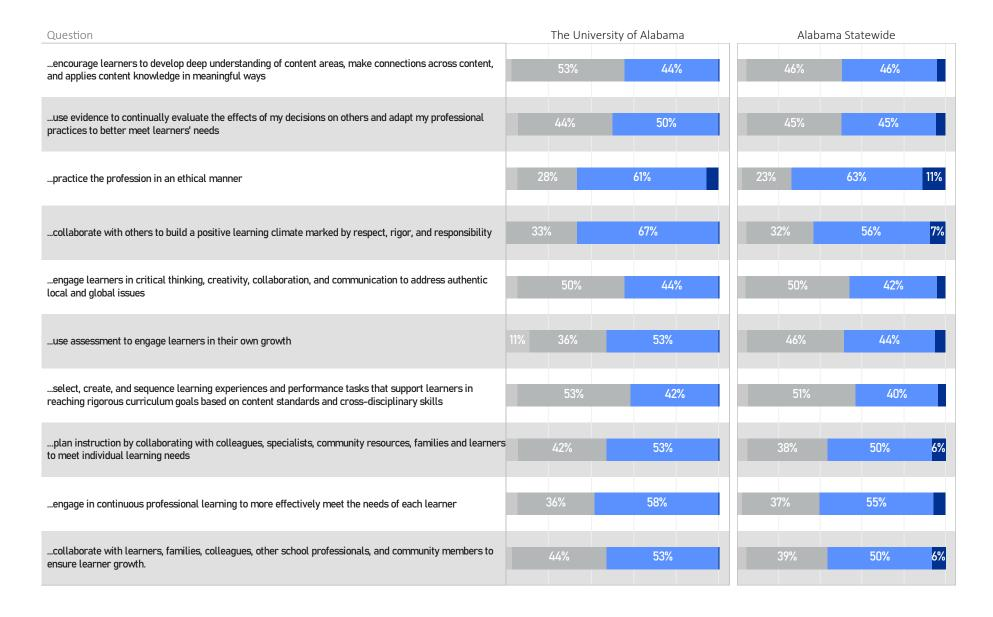
The University of Alabama - Employer Response





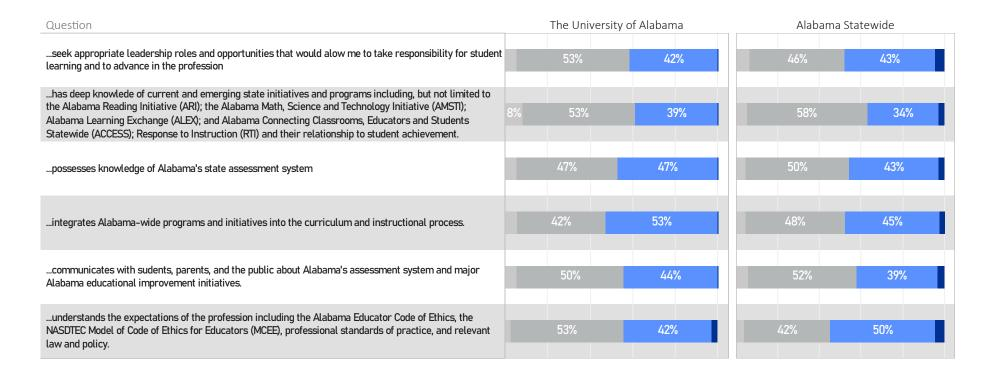
The University of Alabama - Employer Response





The University of Alabama - Employer Response





# Responses to the First-Year Teacher Survey created by the Alabama Association of Colleges for Teacher Education The University of Alabama - Employer and Teacher Responses

Teacher Leader

Effective Teacher

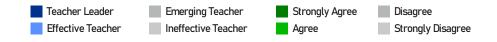
Emerging Teacher
Ineffective Teacher

Strongly Agree
Agree

Disagree
Strongly Disagree



The University of Alabama - Employer and Teacher Responses





The University of Alabama - Employer and Teacher Responses

