Educator Preparation Institutional Report Card for Performance on Required Content Knowledge and Pedagogy Tests

and

Responses to the First-Year Teacher Survey created by the Alabama Association of Colleges for Teacher Education

for

The University of Alabama at Birmingham

Administerd by the Alabama State Department of Education

September 2022

Report Card and Survey Information

Educator Preparation Institutional Report Card

Performance on Required Content Knowledge and Pedagogy Tests

To earn an Alabama educator certificate, based on completion of a traditional approach, an applicant must complete an approved program with a prescribed grade point average (GPA) and meet assessment requirements. Prior to September 1, 2018, assessment requirements included a written test of pedagogical knowledge, Principles of Learning and Teaching (PLT), and a Praxis content test specific to the teaching field or subject for which certification is sought. Effective September 1, 2018, edTPA, a performance assessment, replaced the PLT. No exceptions are made with regard to these requirements.

Responses to the First-Year Teacher Survey created by the Alabama Association of Colleges for Teacher Education

Alabama Association of Colleges for Teacher Education members developed a survey to be administered electronically to first-year teachers who, during the 2017-2018 school year, completed an Alabama State Board of Education-approved undergraduate (Class B) or alternative master's degree (Class A) program leading to their first or initial Professional Educator Certificate. A companion survey was administered electronically to the employers of those first-year teachers. Data provided in this report include a summary of survey categories and the percentage of first-year teachers who strongly agreed, agreed, disagreed, or strongly disagreed that their program prepared them to teach successfully. The data also provide the percentage of employers who rated their first-year teachers as teacher leader, effective teacher, emerging teacher, or ineffective teacher.

Educator Preparation Institutional Report Card Performance on Required Content Knowledge and Pedagogy

The University of Alabama at Birmingham - Program Information

Program Approval & Accreditation

Programs Are Approved	Yes
Programs Are Accredited	Yes

Number of Class B Certificates Earned	Number of Class A Certificates Earned
91	56

Nationally Recognized Programs

Class B	Music Education	National Association for Schools of Music
Class A	English for Speakers of Other Languages	International Association of Teachers of English to Sepakers of Other \dots
	Music Education	National Association for Schools of Music
	School Counselor	Council for Accreditation of Counseling and Related Educational Progr
	Visual Arts	National Association of Schools of Art and Design

Educator Preparation Institutional Report Card Performance on Required Content Knowledge and Pedagogy None - Bachelor's - Principles of Teaching and Learning

k	Information	not	reported	for locc	than	five	toct	tak	ore
	iniormation	not	reportea	TOT less	tnan	nve	test	Take	215

Program Approval & Accreditation	Nationally I	Recognized Programs	
Programs Are Approved Yes	Class B	Music Education	National Association for Schools of Music
Programs Are Accredited Yes			
Number of Class B Certificates Earned			
91			

X - Either an inactive program or no program in the specifiec area

Performance on Required Content Knowledge and Pedagogy

The University of Alabama at Birmingham - Bachelor's - NOT IN ED Praxis Content Tests

* - Information not reported for less than five test takers

Number of Class B Certificates Earned 91

X - Either an inactive program or no program in the specifiec area

X - Either an inactive program or no pro	ogram in the specifiec area			Percent Passed	Number Passed	Percent Passed	Number Passed	Percent Passed
		Number of Test	Number Passed	After One	After Two	After Two	After Three or	After Three or
Test Heading	Subtest	Takers	After One Attempt	Attempt	Attempts	Attempts	more Attempts	more Attempts
Elementary Education	Multiple Subjects: Mathematics	41	37	90%	0	0%	4	10%
	Multiple Subjects: Science	41	30	73%	0	0%	11	27%
	Multiple Subjects: Social Studies	41	32	78%	0	0%	9	22%
English Language Arts	English Language Arts	*	*	*	*	*	*	*
Mathematics	Mathematics	13	11	85%	0	0%	2	15%
Performing Arts	Performing Arts	*	*	*	*	*	*	*
Sciences	Sciences	7	7	100%	0	0%	0	0%
Social Studies	Social Studies	*	*	*	*	*	*	*

Program Approval & Accreditation	Nationally I	Recognized Programs	
Programs Are Approved Yes	Class B	Music Education	National Association for Schools of Music
Programs Are Accredited Yes			

Performance on Required Content Knowledge and Pedagogy

The University of Alabama at Birmingham - Bachelor's - IN ED Praxis Content Tests

Number of Class B Certificates Earned 91

X - Either an inactive program or no program in the specifiec area

X - Either an inactive program or no progr	am in the specifiec area			Percent Passed	Number Passed	Percent Passed	Number Passed	Percent Passed
		Number of Test	Number Passed	After One	After Two	After Two	After Three or	After Three or
Test Heading	Subtest	Takers	After One Attempt	Attempt	Attempts	Attempts	more Attempts	more Attempts
Early Childhood Education	Early Childhood Education	12	12	100%	0	0%	0	0%
	Teaching Reading	12	10	83%	0	0%	2	17%
Elementary Education	Multiple Subjects: Reading	41	36	88%	0	0%	5	12%
	Teaching of Reading	41	36	88%	0	0%	5	12%
Health/Physical Education	Health/Physical Education	*	*	*	*	*	*	*

Program Approval & Accreditation Nationally Recognized Programs Programs Are Approved National Association for Schools of Music Class B Music Education Programs Are Accredited Yes

^{* -} Information not reported for less than five test takers

Performance on Required Content Knowledge and Pedagogy The University of Alabama at Birmingham - Bachelor's - edTPA

Number of Class B Certificates Earned
91

X - Either an inactive program or no progra	am in the specifiec area	Novel or of Tool	Name to Decree	Percent Passed	Number Passed	Percent Passed	Number Passed	Percent Passed
T P		Number of Test	Number Passed	After One	After Two	After Two	After Three or	After Three or
Test Heading	Subtest	Takers	After One Attempt	Attempt	Attempts	Attempts	more Attempts	more Attempts
Early Childhood Education	Early Childhood Education	*	*	*	*	*	*	*
Elementary Education	Elementary Education	41	40	98%	0	0%	1	2%
English Language Arts	English Language Arts	*	*	*	*	*	*	*
Health/Physical Education	Health/Physical Education	*	*	*	*	*	*	*
Mathematics	Mathematics	14	13	93%	0	0%	1	7%
Performing Arts	Performing Arts	*	*	*	*	*	*	*
Sciences	Sciences	7	7	100%	0	0%	0	0%
Social Studies	Social Studies	*	*	*	*	*	*	*

Program Approval & Accreditation	Nationally I	Recognized Programs	
Programs Are Approved Yes	Class B	Music Education	National Association for Schools of Music
Programs Are Accredited Yes			

^{* -} Information not reported for less than five test takers X - Either an inactive program or no program in the specifiec area

Performance on Required Content Knowledge and Pedagogy

The University of Alabama at Birmingham - Alternative Master's - Principles of Teaching and Learning

* - Information not reported for less than five test takers

A - Eltrier an inactive program of no program in the specified (active program or no program in the specifiec a	ecifiec are	the specif	ı the	in	program	no	or	program	inactive	an	' - Either	Χ
--	---	-------------	------------	-------	----	---------	----	----	---------	----------	----	------------	---

X - Either an inactive program or no program in	the specifiec area			Percent Passed	Number Passed	Percent Passed	Number Passed	Percent Passed
		Number of Test	Number Passed	After One	After Two	After Two	After Three or	After Three or
Test Heading	Subtest	Takers	After One Attempt	Attempt	Attempts	Attempts	more Attempts	more Attempts
English for Speakers of Other Languages	English for Speakers of Other Languages	*	*	*	*	*	*	*
English Language Arts	English Language Arts	*	*	*	*	*	*	*

Program Approval & Accreditation	Nationally I	Recognized Programs	
Programs Are Approved Yes	Class A	English for Speakers of Other Langua	International Association of Teachers of English to Sepakers
Programs Are Accredited Yes		Music Education	National Association for Schools of Music
		School Counselor	Council for Accreditation of Counseling and Related Educatio
Number of Class A Certificates Earned		Visual Arts	National Association of Schools of Art and Design
56			

Performance on Required Content Knowledge and Pedagogy

The University of Alabama at Birmingham - Alternative Master's - IN ED Praxis Content Tests

X - Either an inactive program or no program in the specifiec area

X - Either an inactive program or no progr	ram in the specifiec area			Percent Passed	Number Passed	Percent Passed	Number Passed	Percent Passed
		Number of Test	Number Passed	After One	After Two	After Two	After Three or	After Three or
Test Heading	Subtest	Takers	After One Attempt	Attempt	Attempts	Attempts	more Attempts	more Attempts
Elementary Education	Multiple Subjects: Reading	5	4	80%	0	0%	1	20%
	Teaching of Reading	5	5	100%	0	0%	0	0%
Health/Physical Education	Health/Physical Education	*	*	*	*	*	*	*
Special Education	Core Knowledge/ Application	8	8	100%	0	0%	0	0%
	Early Childhood Education	*	*	*	*	*	*	*
	Multiple Subjects: Reading	*	*	*	*	*	*	*

Program Approval & Accreditation	Nationally Red

Programs Are Approved Programs Are Accredited Yes

Number of Class A Certificates Earned

56

ecognized Programs

Class A	English for Speakers of Other Langua	International Association of Teachers of English to Sepakers \dots
	Music Education	National Association for Schools of Music
	School Counselor	thm:council for Accreditation of Counseling and Related Educatio
	Visual Arts	National Association of Schools of Art and Design

^{* -} Information not reported for less than five test takers

Performance on Required Content Knowledge and Pedagogy

The University of Alabama at Birmingham - Alternative Master's - NOT IN ED Praxis Content Tests

^{* -} Information not reported for less than five test takers

X - Either an inactive program or no program in t	h <mark>e specifiec area</mark>				Number Passed	Percent Passed	Number Passed	Percent Passed
		Number of Test	Number Passed	Percent Passed	After Two	After Two	After Three or	After Three or
Test Heading	Subtest	Takers	After One Attempt	After One Attempt	Attempts	Attempts	more Attempts	more Attempts
Elementary Education	Multiple Subjects: Mathematics	5	5	100%	0	0%	0	0%
	Multiple Subjects: Science	5	5	100%	0	0%	0	0%
	Multiple Subjects: Social Studies	5	5	100%	0	0%	0	0%
English for Speakers of Other Languages	English for Speakers of Other Languages	*	*	*	*	*	*	*
English Language Arts	English Language Arts	9	9	100%	0	0%	0	0%
Languages Other than English	Languages Other than English	*	*	*	*	*	*	*
Mathematics	Mathematics	*	*	*	*	*	*	*
Performing Arts	Performing Arts	*	*	*	*	*	*	*
Sciences	Sciences	8	4	50%	0	0%	4	50%
Social Studies	Social Studies	9	9	100%	0	0%	0	0%
Special Education	Multiple Subjects: Mathematics	5	4	80%	0	0%	1	20%
	Multiple Subjects: Science	5	4	80%	0	0%	1	20%
	Multiple Subjects: Social Studies	5	5	100%	0	0%	0	0%

Program Approval & Accreditation	Nationally I	Recognized Programs				
Programs Are Approved Yes	Class A	English for Speakers of Other Langua	International Association of Teachers of English to Sepakers			
Programs Are Accredited Yes		Music Education	National Association for Schools of Music			
<u> </u>		School Counselor	Council for Accreditation of Counseling and Related Educatio.			
Number of Class A Certificates Earned		Visual Arts	National Association of Schools of Art and Design			
56						

Performance on Required Content Knowledge and Pedagogy

The University of Alabama at Birmingham - Alternative Master's - edTPA

^{* -} Information not reported for less than five test takers

X - Either an in	nactive program	or no program	in the	specifiec	area
------------------	-----------------	---------------	--------	-----------	------

X - Either an inactive program or no program in t	he specifiec area		Number Passed	Percent Passed	Number Passed	Percent Passed	Number Passed	Percent Passed
		Number of Test	After One	After One	After Two	After Two	After Three or	After Three or
Test Heading	Subtest	Takers	Attempt	Attempt	Attempts	Attempts	more Attempts	more Attempts
Elementary Education	Elementary Education	5	4	80%	0	0%	1	20%
English for Speakers of Other Languages	English for Speakers of Other Languages	*	*	*	*	*	*	*
English Language Arts	English Language Arts	9	9	100%	0	0%	0	0%
Health/Physical Education	Health/Physical Education	*	*	*	*	*	*	*
Languages Other than English	Languages Other than English	*	*	*	*	*	*	*
Mathematics	Mathematics	*	*	*	*	*	*	*
Performing Arts	Performing Arts	*	*	*	*	*	*	*
Sciences	Sciences	8	8	100%	0	0%	0	0%
Social Studies	Social Studies	9	9	100%	0	0%	0	0%
Special Education	Special Education	7	6	86%	0	0%	1	14%

Program Approval & Accreditation Nationally Recognized Programs Programs Are Approved $English\ for\ Speakers\ of\ Other\ Langua..\ International\ Association\ of\ Teachers\ of\ English\ to\ Sepakers\ ..$ Class A Programs Are Accredited Yes Music Education National Association for Schools of Music Council for Accreditation of Counseling and Related Educatio.. School Counselor Visual Arts National Association of Schools of Art and Design Number of Class A Certificates Earned 56

The University of Alabama at Birmingham - Teacher Response





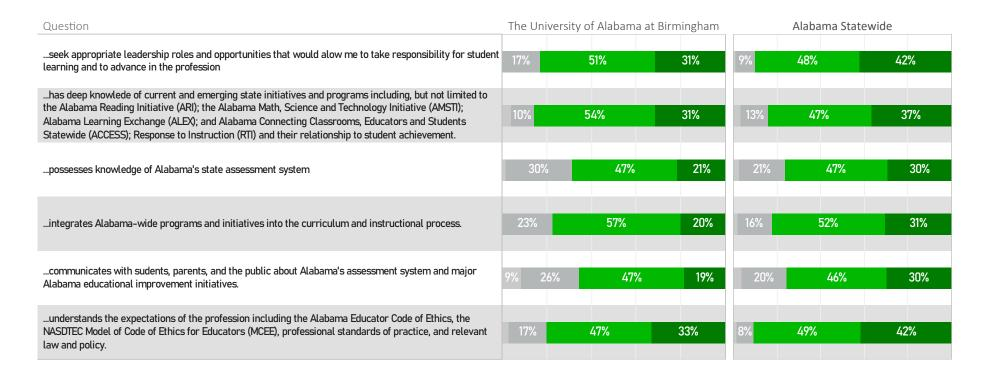
The University of Alabama at Birmingham - Teacher Response





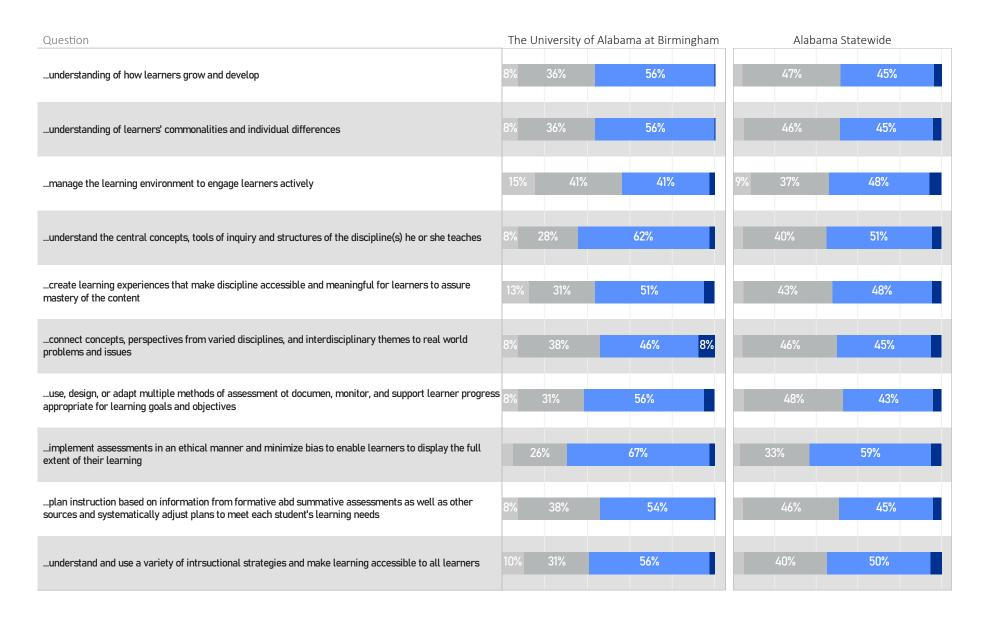
The University of Alabama at Birmingham - Teacher Response





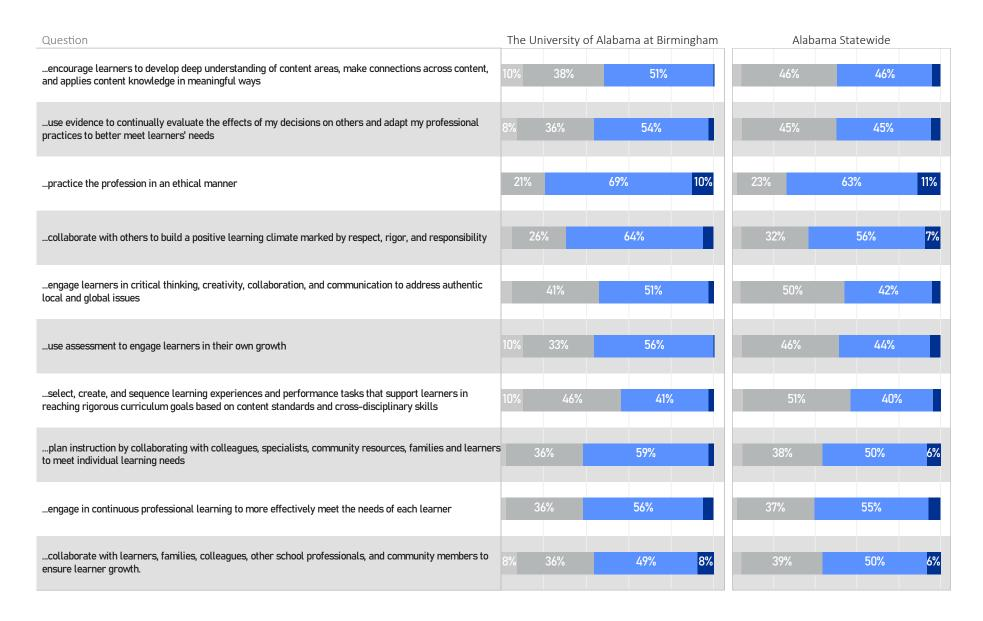
The University of Alabama at Birmingham - Employer Response





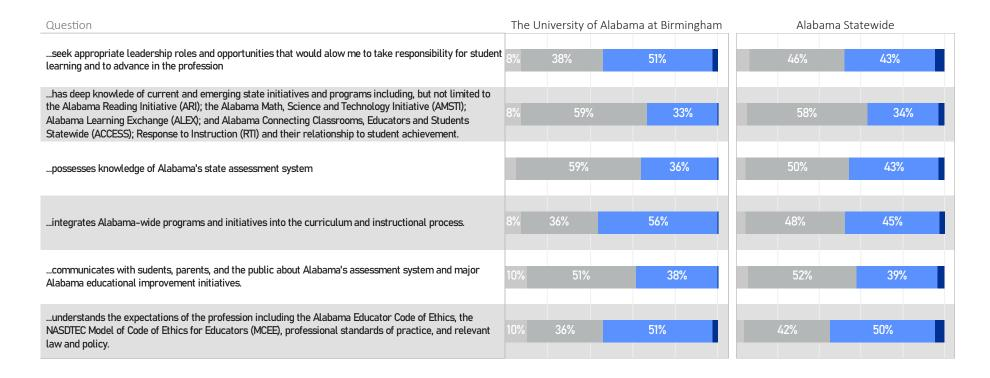
The University of Alabama at Birmingham - Employer Response






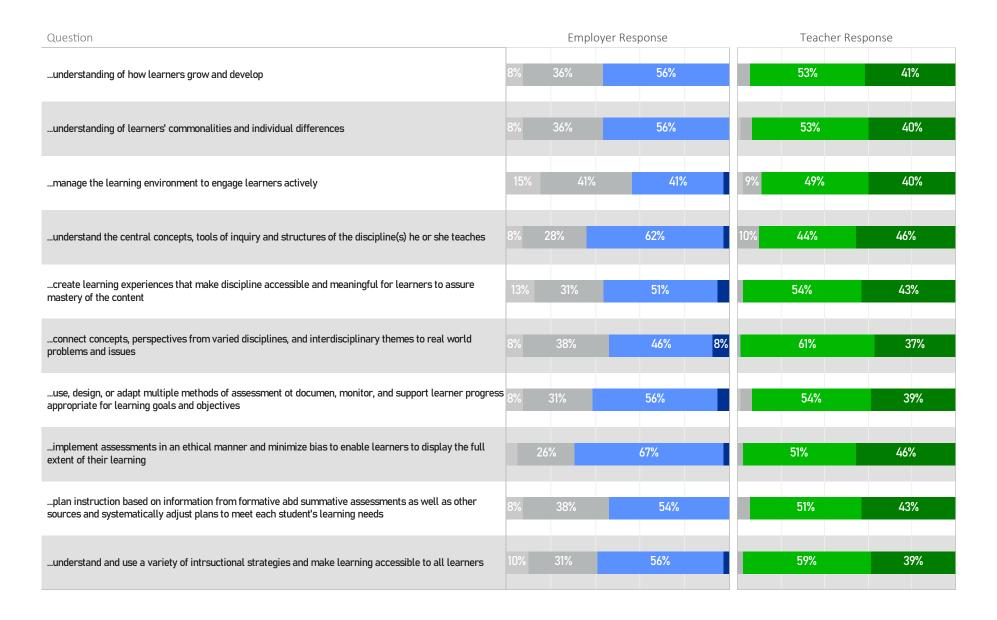
The University of Alabama at Birmingham - Employer Response






Responses to the First-Year Teacher Survey created by the Alabama Association of Colleges for Teacher Education
The University of Alabama at Birmingham - Employer and Teacher Responses





The University of Alabama at Birmingham - Employer and Teacher Responses





The University of Alabama at Birmingham - Employer and Teacher Responses



