for Performance on Required Content Knowledge and Pedagogy Tests and

Responses to the First & Second Year Teacher Survey created by the Alabama Association of Colleges for Teacher Education for

The University of Alabama at Birmingham

Administered by the Alabama State Department of Education

September 2024

Disclaimer:

Section I: Certificates Issued

The candidates presented as completers represent individuals who completed a program within the past 60 calendar months that applied for and received their professional certificate within the 2022-2023 academic year.

Section II: Assessment Pass Rates

The test takers in this section are those individuals who completed assessments during the 2022-2023 academic year. These individuals may be completers who were recommended for certification during this period; however, they may still be currently enrolled candidates in programs. The individuals listed as certified are not necessarily the same individuals listed in this section.

Section III: Survey Results

The program completers who did this survey are a part of the Alabama Teacher Mentoring Program (ATMP). The completers self-identify. They may be individuals who completed programs within any timeframe. The only requirement is that these individuals have less than two years of professional teaching experience.

Report Card and Survey Information

Educator Preparation Institutional Report Card Performance on Required Content Knowledge and Pedagogy

To earn an Alabama educator certificate, based on completion of a traditional approach, an applicant must complete an approved program with a prescribed grade point average (GPA) and meet assessment requirements. Prior to September 1, 2018, assessment requirements included a written test of pedagogical knowledge, Principles of Learning and Teaching (PLT), and Praxis content test specific to the teaching field or subject for which certification is sought. Effective September 1, 2018, edTPA, a performance assessment, replaced the PLT. No exceptions are made with regard to these requirements.

Response to the First & Second Year Teacher Survey created by the Alabama Association of Colleges for Teacher Education

Historically:

Alabama Association of Colleges for Teacher Education members developed a survey to be administered electronically to first-year teachers who, during the 2017-2018 school year, completed an Alabama State Board of education-approved undergraduate (Class B) or alternative master's degree (Class A) program leading to their first or initial Professional Educator Certificate. A companion survey was administered electronically to the employers of those first-year teachers.

Currently:

Data provided in this report include a summary of survey categories and the percentage of first and second year teachers who strongly agreed, agreed, disagreed that their program prepared them to teach successfully. The data also provide the percentage of employers who rated their first and second year teachers as teacher leader, effective teacher, or ineffective teacher.

Section I: Certificates Issued

The University of Alabama at Birmingham - Program Information

Program Approval & Accreditation

| College | Accredited/Approved | Status |
|---|---------------------|--------|
| The University of Alabama at Birmingham | Accredited | Yes |
| The University of Alabama at Birmingham | Approved | Yes |

Total # of Certificates Earned

| Program | Sum o | of Total | Earned |
|---------|-------|----------|--------|
|---------|-------|----------|--------|

| Total | 118 |
|---------|-----|
| Class B | 76 |
| Class A | 42 |

| Nationally Recognized Programs | | |
|---|---------|---|
| Concentration | Program | Recognized by |
| English for Speakers of Other Languages | Class A | International Association of Teachers of English to Speakers of Other Languages |
| Music Education | Class A | National Association for Schools of Music |
| Music Education | Class B | National Association for Schools of Music |
| School Counselor | Class A | Council for Accreditation of Counseling and Related Educational Programs |
| Visual Arts | Class A | National Association of Schools of Art and Design |

Section II: Assessment Pass Rates

Performance on Required Content Knowledge and Pedagogy

The University of Alabama at Birmingham - Bachelor's - Principle of Learning and Teaching

* - Information not reported for less than five test takers

of Class B Certificates Earned

76

Test Heading Subtest Passed Passed Total Test Passed Passed Passed Passed Takers After 1 After 1 After 2 After 2 After 3 After 3+ Attempt Attempts % Attempts % Attempts % Attempts

Program Approval & Accreditation Accredited/Approved Status

| Accredited | Yes |
|------------|-----|
| Approved | Yes |

Nationally Recognized Programs

Program Concentration Recognized by

Class B Music Education National Association for Schools of Music

Performance on Required Content Knowledge and Pedagogy

The University of Alabama at Birmingham - Bachelor's - NOT IN ED Praxis Content Tests

* - Information not reported for less than five test takers

of Class B Certificates Earned

76

Program Approval & Accreditation Accredited/Approved Status

| Accredited | Yes |
|------------|-----|
| Approved | Yes |

| Test Heading | Subtest | Total Test Takers | Passed After 1 Attempt | Passed After 1 Attempts % | Passed After 2 Attempts | Passed After 2 Attempts % | Passed After 3+ Attempts | Passed After 3 Attempts % |
|-----------------------|-----------------------------------|----------------------|---------------------------|---------------------------------|-------------------------------|------------------------------|--------------------------------|------------------------------|
| Elementary Education | Multiple Subjects: Mathematics | 39 | 28 | 72% | 7 | 18% | 4 | 10% |
| Elementary Education | Multiple Subjects: Science | 40 | 27 | 68% | 9 | 23% | 4 | 10% |
| Elementary Education | Multiple Subjects: Social Studies | 40 | 26 | 65% | 9 | 23% | 5 | 13% |
| English Language Arts | English Language Arts | * | * | * | * | * | * | * |
| Mathematics | Mathematics | * | * | * | * | * | * | * |
| Performing Arts | Performing Arts | * | * | * | * | * | * | * |
| Sciences | Sciences | 9 | 7 | 78% | 0 | 0% | 2 | 22% |
| Social Studies | Social Studies | * | * | * | * | * | * | * |

Nationally Recognized Programs

Program Concentration Recognized by

Class B Music Education National Association for Schools of Music

Performance on Required Content Knowledge and Pedagogy

The University of Alabama at Birmingham - Bachelor's - IN ED Praxis Content Tests

* - Information not reported for less than five test takers

of Class B Certificates Earned

76

Program Approval & Accreditation Accredited/Approved Status

| Accredited | Yes |
|------------|-----|
| Approved | Yes |

| Test Heading | Subtest | Total Test Takers | Passed After 1 Attempt | Passed After 1 Attempts % | Passed After 2 Attempts | Passed After 2 Attempts % | Passed After 3+ Attempts | Passed After 3 Attempts % |
|---------------------------|----------------------------|-------------------|------------------------------|---------------------------------|-------------------------------|---------------------------------|--------------------------------|---------------------------------|
| Early Childhood Education | Early Childhood Education | 14 | 13 | 93% | 0 | 0% | 1 | 7% |
| Early Childhood Education | Teaching Reading | 11 | 9 | 82% | 1 | 9% | 1 | 9% |
| Elementary Education | Multiple Subjects: Reading | 7 | 6 | 86% | 0 | 0% | 1 | 14% |
| Elementary Education | Teaching of Reading | 25 | 22 | 88% | 2 | 8% | 1 | 4% |
| Health/Physical Education | Health/Physical Education | * | * | * | * | * | * | * |

Nationally Recognized Programs

Program Concentration Recognized by

Class B Music Education National Association for Schools of Music

Performance on Required Content Knowledge and Pedagogy

The University of Alabama at Birmingham - Bachelor's - Foundations of Reading

* - Information not reported for less than five test takers

of Class B Certificates Earned

76

| Test Heading | Subtest | Total Test | Passed | Passed | Passed | Passed | Passed | Passed |
|------------------------|------------------------|-------------------|---------|------------|----------|------------|----------|------------|
| | | Takers | After 1 | After 1 | After 2 | After 2 | After 3+ | After 3 |
| | | | Attempt | Attempts % | Attempts | Attempts % | Attempts | Attempts % |
| Foundations of Reading | Foundations of Reading | 18 | 16 | 89% | 1 | 6% | 1 | 6% |

Nationally Recognized Programs

Program Concentration Recognized by

Class B Music Education National Association for Schools of Music

Program Approval & Accreditation Accredited/Approved Status

| Accredited | Yes |
|------------|-----|
| Approved | Yes |

Performance on Required Content Knowledge and Pedagogy

The University of Alabama at Birmingham - Bachelor's - edTPA

* - Information not reported for less than five test takers

of Class B Certificates Earned

76

| Test Heading | Subtest | Total Test Takers | Passed After 1 Attempt | Passed After 1 Attempts % | Passed After 2 Attempts | Passed After 2 Attempts % | Passed After 3+ Attempts | Passed After 3 Attempts % |
|---------------------------|---------------------------|----------------------|------------------------------|---------------------------------|-------------------------------|---------------------------------|--------------------------------|---------------------------------|
| Early Childhood Education | Early Childhood Education | 13 | 13 | 100% | 0 | 0% | 0 | 0% |
| Elementary Education | Elementary Education | 39 | 38 | 97% | 1 | 3% | 0 | 0% |
| English Language Arts | English Language Arts | * | * | * | * | * | * | * |
| Health/Physical Education | Health/Physical Education | * | * | * | * | * | * | * |
| Mathematics | Mathematics | * | * | * | * | * | * | * |
| Performing Arts | Performing Arts | * | * | * | * | * | * | * |
| Sciences | Sciences | 9 | 9 | 100% | 0 | 0% | 0 | 0% |
| Social Studies | Social Studies | * | * | * | * | * | * | * |

Program Approval & Accreditation Accredited/Approved Status

| Accredited | Yes |
|------------|-----|
| Approved | Yes |

Nationally Recognized Programs

| Program | Concentration | Recognized by |
|---------|-----------------|---|
| Class B | Music Education | National Association for Schools of Music |

of Class A Certificates Earned

42

The University of Alabama at Birmingham- Master's - Principle of Learning and Teaching

* - Information not reported for less than five test takers

| Test Heading | Subtest | Total Test | Passed | Passed | Passed | Passed | Passed | Passed |
|--------------|---------|------------|---------|------------|----------|------------|----------|------------|
| | | Takers | After 1 | After 1 | After 2 | After 2 | After 3+ | After 3 |
| | | | Attempt | Attempts % | Attempts | Attempts % | Attempts | Attempts % |

Nationally Recognized Programs

| Program | Concentration | Recognized by |
|---------|---|---|
| Class A | English for Speakers of Other Languages | International Association of Teachers of English to Speakers of Other Languages |
| Class A | Music Education | National Association for Schools of Music |
| Class A | School Counselor | Council for Accreditation of Counseling and Related Educational Programs |
| Class A | Visual Arts | National Association of Schools of Art and Design |

Program Approval & Accreditation

Accredited/Approved Status

| Accredited | Yes |
|------------|-----|
| Approved | Yes |

* - Information not reported for less than five test takers

of Class A Certificates Earned

Accredited/Approved Status

Accredited Yes Approved Yes

Program Approval & Accreditation

| Test Heading | Subtest | Total Test Takers | Passed After 1 Attempt | Passed After 1 Attempts % | Passed After 2 Attempts | Passed After 2 Attempts % | Passed After 3+ Attempts | Passed After 3 Attempts % |
|---|---|----------------------|------------------------------|---------------------------------|-------------------------------|---------------------------------|--------------------------------|---------------------------------|
| Elementary Education | Multiple Subjects: Mathematics | * | * | * | * | * | * | * |
| Elementary Education | Multiple Subjects: Science | * | * | * | * | * | * | * |
| Elementary Education | Multiple Subjects: Social Studies | * | * | * | * | * | * | * |
| English for Speakers of Other Languages | English for Speakers of Other Languages | 10 | 10 | 100% | 0 | 0% | 0 | 0% |
| English Language Arts | English Language Arts | * | * | * | * | * | * | * |
| Languages Other than English | Languages Other than English | * | * | * | * | * | * | * |
| Mathematics | Mathematics | 5 | 3 | 60% | 0 | 0% | 2 | 40% |
| Performing Arts | Performing Arts | * | * | * | * | * | * | * |
| Sciences | Sciences | 6 | 5 | 83% | 1 | 17% | 0 | 0% |
| Social Studies | Social Studies | * | * | * | * | * | * | * |
| Special Education | Multiple Subjects: Mathematics | * | * | * | * | * | * | * |
| Special Education | Multiple Subjects: Science | * | * | * | * | * | * | * |
| Special Education | Multiple Subjects: Social Studies | * | * | * | * | * | * | * |

| Program | Concentration | Recognized by |
|---------|---|---|
| Class A | English for Speakers of Other Languages | International Association of Teachers of English to Speakers of Other Languages |
| Class A | Music Education | National Association for Schools of Music |
| Class A | School Counselor | Council for Accreditation of Counseling and Related Educational Programs |
| Class A | Visual Arts | National Association of Schools of Art and Design |

Nationally Recognized Programs

The University of Alabama at Birmingham - Master's - IN ED Praxis Content Tests

* - Information not reported for less than five test takers

of Class A Certificates Earned

42

| Test Heading | Subtest | Total Test Takers | Passed After 1 Attempt | Passed After 1 Attempts % | Passed After 2 Attempts | Passed After 2 Attempts % | Passed After 3+ Attempts | Passed After 3 Attempts % |
|---------------------------|-----------------------------|----------------------|------------------------------|---------------------------------|-------------------------------|---------------------------------|--------------------------------|---------------------------------|
| Early Childhood Education | Early Childhood Education | * | * | * | * | * | * | * |
| Early Childhood Education | Teaching Reading | * | * | * | * | * | * | * |
| Elementary Education | Multiple Subjects: Reading | * | * | * | * | * | * | * |
| Elementary Education | Teaching of Reading | * | * | * | * | * | * | * |
| Special Education | Core Knowledge/ Application | 5 | 5 | 100% | 0 | 0% | 0 | 0% |
| Special Education | Early Childhood Education | * | * | * | * | * | * | * |
| Special Education | Multiple Subjects: Reading | * | * | * | * | * | * | * |

Nationally Recognized Programs

| Program | Concentration | Recognized by |
|---------|---|---|
| Class A | English for Speakers of Other Languages | International Association of Teachers of English to Speakers of Other Languages |
| Class A | Music Education | National Association for Schools of Music |
| Class A | School Counselor | Council for Accreditation of Counseling and Related Educational Programs |
| Class A | Visual Arts | National Association of Schools of Art and Design |

Program Approval & Accreditation

Accredited/Approved Status

| Accredited | Yes |
|------------|-----|
| Approved | Yes |

The University of Alabama at Birmingham - Master's - Foundations of Reading

of Class A Certificates Earned

42

| Test Heading | Subtest | Total Test Takers | After 1 | Passed After 1 Attempts % | Passed After 2 Attempts | Passed After 2 Attempts % | Passed After 3+ Attempts | Passed After 3 Attempts % |
|------------------------|------------------------|----------------------|---------|---------------------------------|-------------------------------|---------------------------------|--------------------------------|---------------------------------|
| Foundations of Reading | Foundations of Reading | * | * | * | * | * | * | * |

Nationally Recognized Programs

| Program | Concentration | Recognized by |
|---------|---|---|
| Class A | English for Speakers of Other Languages | International Association of Teachers of English to Speakers of Other Languages |
| Class A | Music Education | National Association for Schools of Music |
| Class A | School Counselor | Council for Accreditation of Counseling and Related Educational Programs |
| Class A | Visual Arts | National Association of Schools of Art and Design |

Program Approval & Accreditation

Accredited/Approved Status

| Accredited | Yes |
|------------|-----|
| Approved | Yes |

^{* -} Information not reported for less than five test takers

The University of Alabama at Birmingham - Master's - edTPA

* - Information not reported for less than five test takers

of Class A Certificates Earned

42

Program Approval & Accreditation

Accredited/Approved Status

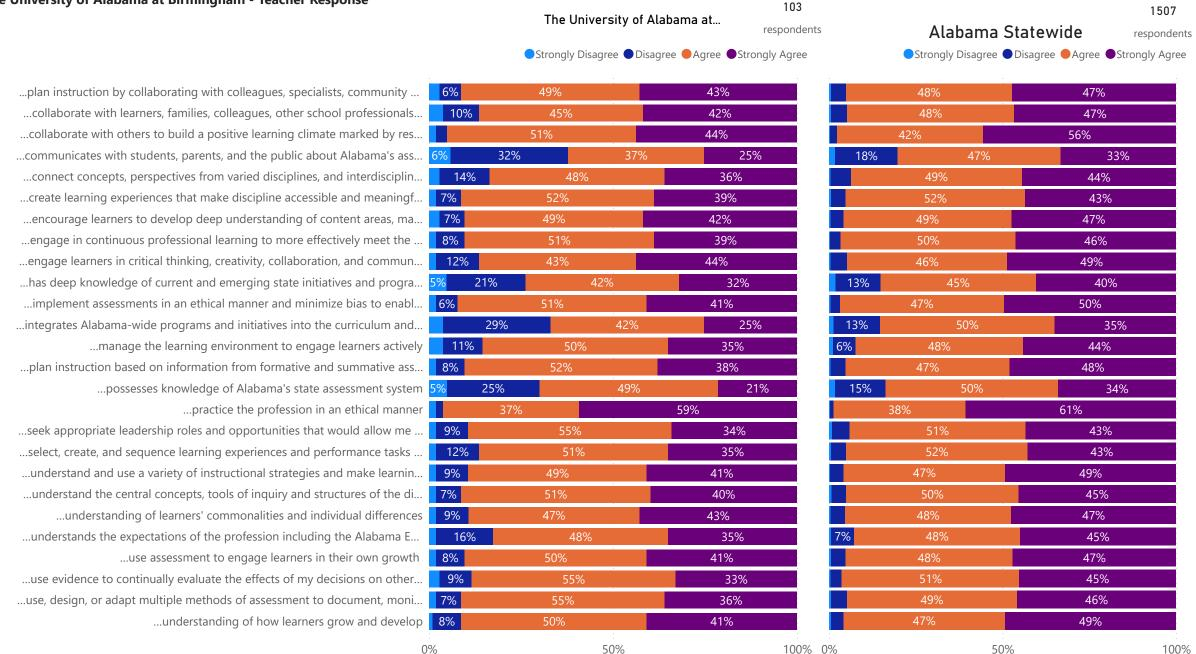
| Accredited | Yes |
|------------|-----|
| Approved | Yes |

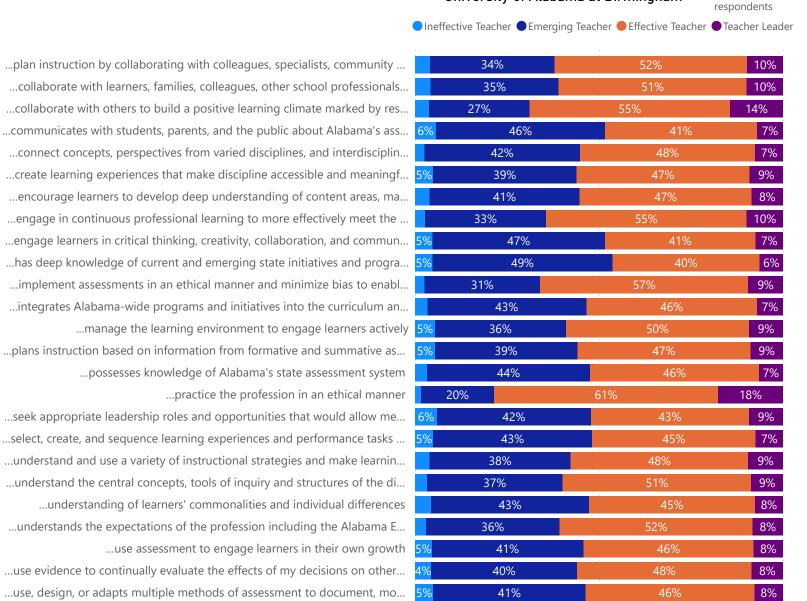
| Test Heading | Subtest | Total Test Takers | Passed After 1 Attempt | Passed After 1 Attempts % | Passed After 2 Attempts | Passed After 2 Attempts % | Passed After 3+ Attempts | Passed After 3 Attempts % |
|---|---|----------------------|------------------------------|---------------------------------|-------------------------------|---------------------------------|--------------------------------|---------------------------------|
| Early Childhood Education | Early Childhood Education | * | * | * | * | * | * | * |
| Elementary Education | Elementary Education | * | * | * | * | * | * | * |
| English for Speakers of Other Languages | English for Speakers of Other Languages | 10 | 10 | 100% | 0 | 0% | 0 | 0% |
| English Language Arts | English Language Arts | * | * | * | * | * | * | * |
| Mathematics | Mathematics | 5 | 5 | 100% | 0 | 0% | 0 | 0% |
| Performing Arts | Performing Arts | * | * | * | * | * | * | * |
| Sciences | Sciences | 6 | 6 | 100% | 0 | 0% | 0 | 0% |
| Social Studies | Social Studies | * | * | * | * | * | * | * |
| Special Education | Special Education | 5 | 4 | 80% | 1 | 20% | 0 | 0% |

Nationally Recognized Programs

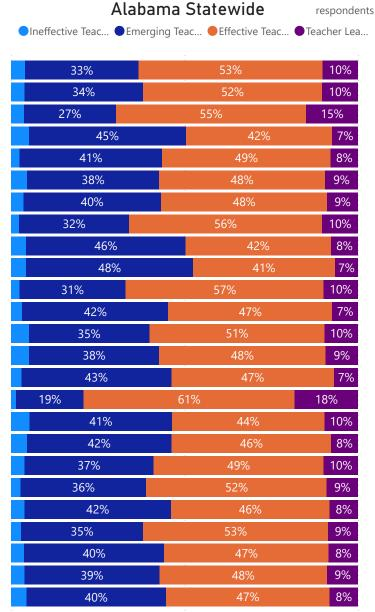
| Program | Concentration | Recognized by |
|---------|---|---|
| Class A | English for Speakers of Other Languages | International Association of Teachers of English to Speakers of Other Languages |
| Class A | Music Education | National Association for Schools of Music |
| Class A | School Counselor | Council for Accreditation of Counseling and Related Educational Programs |
| Class A | Visual Arts | National Association of Schools of Art and Design |

Section III: Survey Results





0%



50%

51

100% 0%

University of Alabama at Birmingham

50%


804

100%

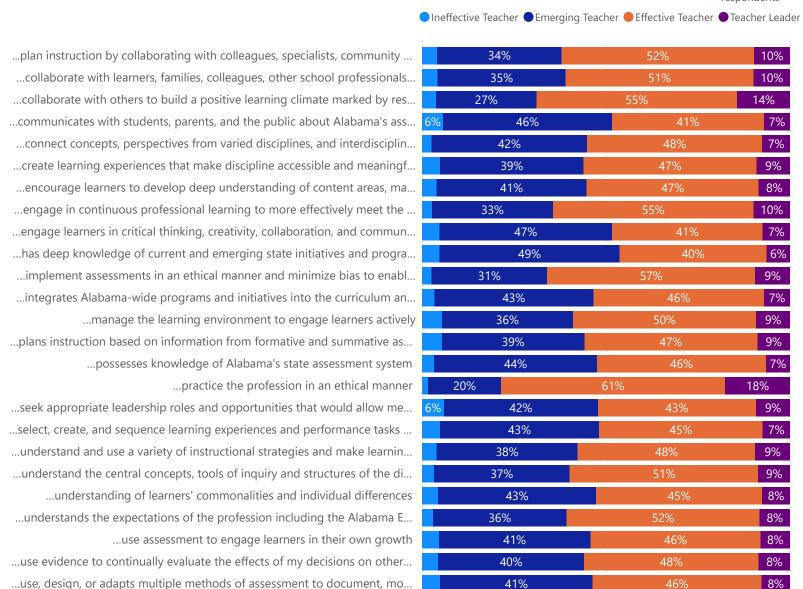
Employer Response

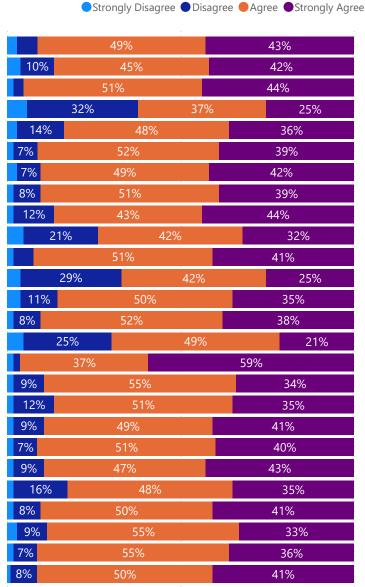






103





50%